# KING HOME SOS E



1BD.76A

1 Bedroom 1 Bathroom

Total Living: 484 ft<sup>2</sup>

Interior Living: 484 ft<sup>2</sup>

Exterior Living: N/A

LIVING/ DINING 8' 6" X 16' 5" 8' 6" X 7' 7" BEDROOM





EAST MOUNTAIN KEYPLAN



8

# KING HOME SOG E



1BD.76A

1 Bedroom 1 Bathroom

Total Living: 492 ft<sup>2</sup>

Interior Living: 492 ft<sup>2</sup>

Exterior Living: N/A

LIVING/ DINING 8' 6" X 16' 5" 8' 6" X 7' 7" BEDROOM



KING STREET WEST

EAST MOUNTAIN KEYPLAN



# KING HOME 510 E



1 Bedroom 1 Bathroom

1BD.32

7

Total Living: 523 ft<sup>2</sup>

Interior Living: 523 ft<sup>2</sup>

Exterior Living: N/A

9' 0" X 12' 0" LIVING DINING 12' 7" X 7' 9" 8' 11" X 10' 4" BEDROOM

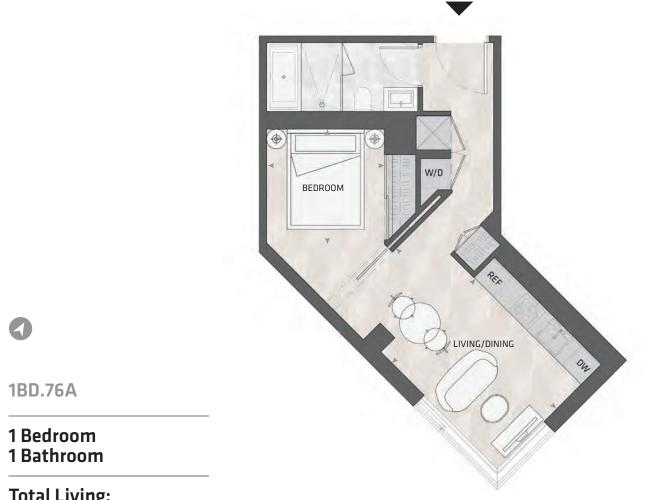
KING STREET WEST



EAST MOUNTAIN KEYPLAN



# KING HOME 606 E



Total Living: 493 ft<sup>2</sup>

1BD.76A

Interior Living: 493 ft<sup>2</sup>

Exterior Living: N/A

LIVING/ DINING 8' 6" X 16' 5" 8' 6" X 7' 7" BEDROOM



KING STREET WEST

EAST MOUNTAIN KEYPLAN



# KING HOME 609 E



Total Living: 495 ft<sup>2</sup>

Interior Living: 495 ft<sup>2</sup>

Exterior Living: N/A

8' 2" X 13' 0" LIVING DINING 7' 6" X 8' 7" 9' 1" X 8' 8" BEDROOM

KING STREET WEST



EAST MOUNTAIN KEYPLAN



# KING HOME 610 E



Total Living: 503 ft<sup>2</sup>

Interior Living: 503 ft<sup>2</sup>

Exterior Living: N/A

KING STREET WEST

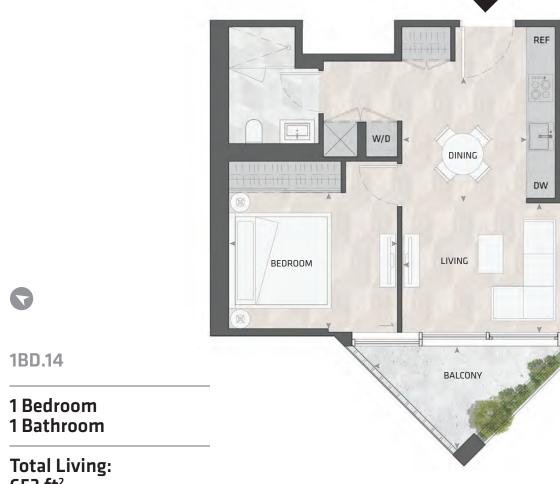


LIVING/ DINING 13' 4" X 8' 8" 8' 6" X 8' 8" BEDROOM

EAST MOUNTAIN KEYPLAN



## KING HOME 615 E



Total Living: 653 ft<sup>2</sup>

Interior Living: 578 ft<sup>2</sup>

Exterior Living: 75 ft<sup>2</sup>

12' 0" X 9' 2" LIVING 8' 0" X 9' 0" DINING BEDROOM 12' 2" X 9' 10" 13' 0" X 7' 9" BALCONY

KING STREET WEST



EAST MOUNTAIN KEYPLAN



# KING HOME 618 E



Total Living: 995 ft<sup>2</sup>

Interior Living: 696 ft²

Exterior Living: 299 ft<sup>2</sup>

10' 7" X 13' 2" LIVING 10' 7" X 7' 7" DINING 11' 9" X 10' 4" BEDROOM **TERRACE A** 6' 8" X 8' 3" 9' 1" X 9' 1" **TERRACE B** 

KING STREET WEST



EAST MOUNTAIN KEYPLAN



#### KING HOME 620 E



#### 1BD.83

1 Bedroom 1 Bathroom


Total Living: 710 ft<sup>2</sup>

Interior Living: 567 ft<sup>2</sup>

Exterior Living: 143 ft<sup>2</sup>

11' 0" X 12' 2" LIVING 8' 5" X 9' 5" DINING BEDROOM 9' 11" X 8' 6" 9' 1" X 6' 8" TERRACE

KING STREET WEST

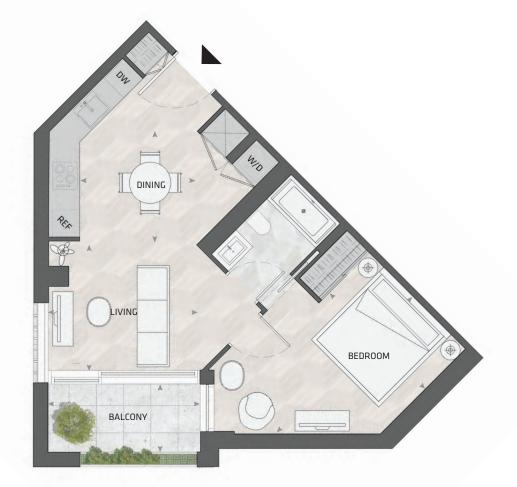


EAST MOUNTAIN KEYPLAN





#### KING HOWE 955 E



C

1BD.10C

1 Bedroom 1 Bathroom

Total Living: 659 ft<sup>2</sup>

Interior Living: 587 ft²

Exterior Living: 72 ft<sup>2</sup>

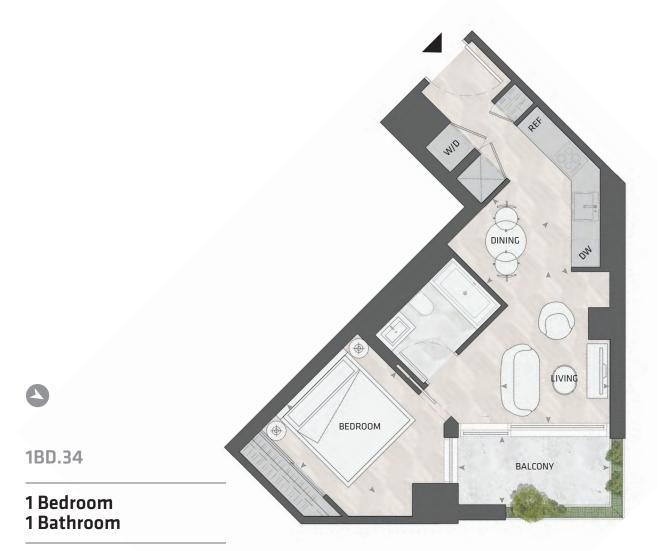
11' 7" X 8' 10" LIVING 8' 6" X 7' 10" DINING BEDROOM 9' 10" X 11' 9" 11' 0" X 4' 11" BALCONY



EAST MOUNTAIN KEYPLAN



#### KING HOME 626 E



Total Living: 563 ft<sup>2</sup>

Interior Living: 491 ft²

Exterior Living: 72 ft<sup>2</sup>

10' 11" X 8' 6" LIVING 7' 2" X 7' 9" DINING BEDROOM 9' 10" X 8' 10" 4' 11" X 11' 0" BALCONY

KING STREET WEST



EAST MOUNTAIN KEYPLAN



# KING HOME 627 E



Total Living: 631 ft<sup>2</sup>

Interior Living: 559ft<sup>2</sup>

Exterior Living: 72 ft<sup>2</sup>

8' 6" X 9' 4" LIVING 7' 2" X 8' 4" DINING BEDROOM 10' 7" X 10' 4" 4' 11" X 11' 0" BALCONY

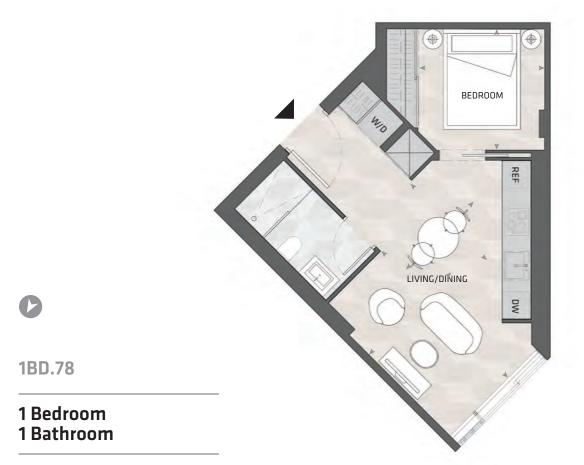
KING STREET WEST



EAST MOUNTAIN KEYPLAN



### KING HOME 708 E



Total Living: 495 ft<sup>2</sup>

Interior Living: 495 ft<sup>2</sup>

Exterior Living: N/A

8' 2" X 13' 0" LIVING DINING 7' 6" X 8' 7" 9' 1" X 8' 8" BEDROOM

KING STREET WEST



EAST MOUNTAIN KEYPLAN



#### KING HOME 709 E



1 Bedroom 1 Bathroom

Total Living: 503 ft<sup>2</sup>

Interior Living: 503 ft<sup>2</sup>

Exterior Living: N/A

LIVING/ DINING 13' 4" X 8' 8" BEDROOM 8' 6" X 8' 8"

KING STREET WEST



EAST MOUNTAIN KEYPLAN



# KING HOME 712 E



DINING

BALCONY

DW

Total Living: 634 ft<sup>2</sup>

1BD.14

Interior Living: 559 ft<sup>2</sup>

Exterior Living: 75 ft<sup>2</sup>

12' 0" X 9' 2" LIVING 8' 0" X 9' 0" DINING BEDROOM 12' 2" X 9' 10" 13' 0" X 7' 9" BALCONY

KING STREET WEST



EAST MOUNTAIN KEYPLAN



#### KING HOME 720 E



1BD.10C

C

1 Bedroom 1 Bathroom

Total Living: 650 ft<sup>2</sup>

Interior Living: 578ft²

Exterior Living: 72 ft<sup>2</sup>

11' 7" X 8' 10" LIVING 8' 6" X 7' 10" DINING BEDROOM 9' 10" X 11' 9" 11' 0" X 4' 11" BALCONY

COURTYARD

KING STREET WEST

EAST MOUNTAIN KEYPLAN



# KING HOME 808 E



Total Living: 495 ft<sup>2</sup>

Interior Living: 495 ft<sup>2</sup>

Exterior Living: N/A

8' 2" X 13' 0" LIVING DINING 7' 6" X 8' 7" 9' 1" X 8' 8" BEDROOM

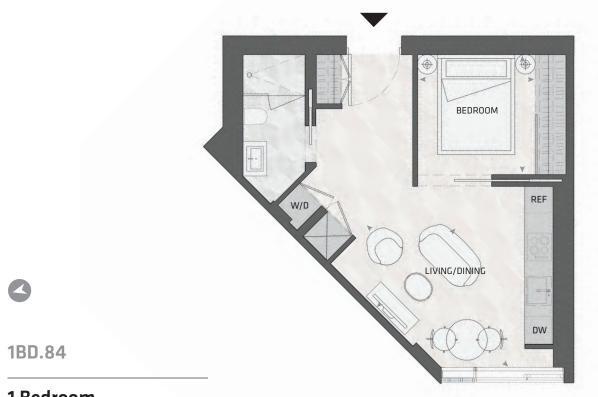
KING STREET WEST



EAST MOUNTAIN KEYPLAN



#### KING HOME 809 E



1 Bedroom 1 Bathroom

Total Living: 503 ft<sup>2</sup>

Interior Living: 503 ft<sup>2</sup>

Exterior Living: N/A

LIVING/ DINING 13' 4" X 8' 8" 8' 6" X 8' 8" BEDROOM

KING STREET WEST



EAST MOUNTAIN KEYPLAN



# KING HOME 812 E



1BD.14

1 Bedroom 1 Bathroom

Total Living: 624 ft<sup>2</sup>

Interior Living: 549 ft<sup>2</sup>

Exterior Living: 75 ft<sup>2</sup>

KING STREET WEST

COURTYARD 

EAST MOUNTAIN KEYPLAN

12' 0" X 9' 2" LIVING 8' 0" X 9' 0" DINING BEDROOM 12' 2" X 9' 10" 13' 0" X 7' 9" BALCONY





# KING HOME 819 E



1BD.10C

C

1 Bedroom 1 Bathroom

Total Living: 669 ft<sup>2</sup>

Interior Living: 597 ft²

Exterior Living: 72 ft<sup>2</sup>

11' 7" X 8' 10" LIVING 8' 6" X 7' 10" DINING BEDROOM 9' 10" X 11' 9" 11' 0" X 4' 11" BALCONY



EAST MOUNTAIN KEYPLAN



#### KING HOME 908 E



Total Living: 495 ft<sup>2</sup>

Interior Living: 495 ft<sup>2</sup>

Exterior Living: N/A

8' 2" X 13' 0" LIVING DINING 7' 6" X 8' 7" 9' 1" X 8' 8" BEDROOM

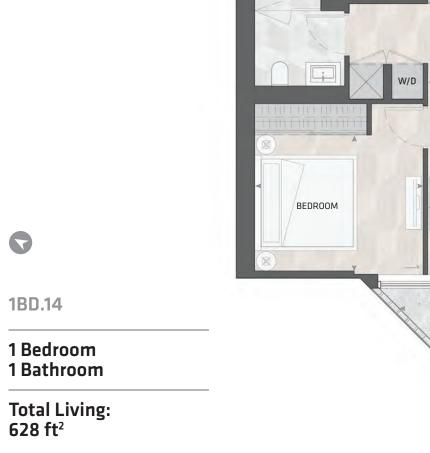
KING STREET WEST



EAST MOUNTAIN KEYPLAN



# KING HOME 912 E



Interior Living: 554 ft<sup>2</sup>

Exterior Living: 75 ft<sup>2</sup>

12' 0" X 9' 2" LIVING 8' 0" X 9' 0" DINING BEDROOM 12' 2" X 9' 10" 13' 0" X 7' 9" BALCONY



KING STREET WEST

EAST MOUNTAIN KEYPLAN

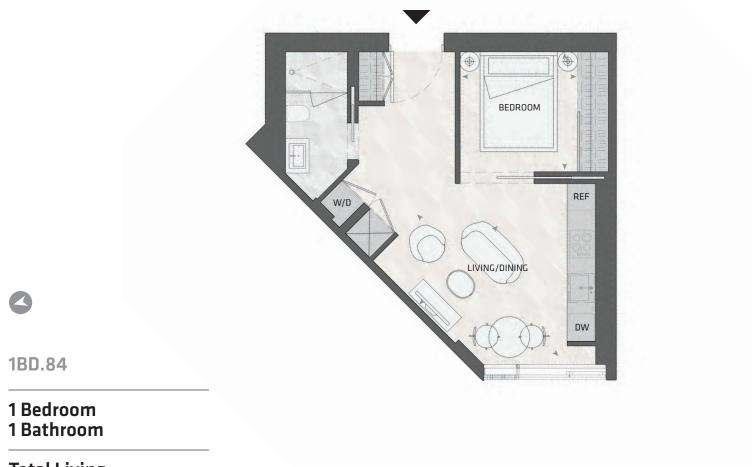
DINING

LIVING

BALCONY



#### KING HOME 1606 E



Total Living: 503 ft<sup>2</sup>

Interior Living: 503 ft<sup>2</sup>

Exterior Living: N/A

LIVING/ DINING 13' 4" X 8' 8" 8' 6" X 8' 8" BEDROOM



KING STREET WEST

EAST MOUNTAIN KEYPLAN



#### KING HOME 909 E



Total Living: 503 ft<sup>2</sup>

Interior Living: 503 ft<sup>2</sup>

Exterior Living: N/A

LIVING/ DINING 13' 4" X 8' 8" 8' 6" X 8' 8" BEDROOM

KING STREET WEST



EAST MOUNTAIN KEYPLAN



#### KING HOME 1506 E



Interior Living: 503 ft<sup>2</sup>

Exterior Living: N/A

LIVING/ DINING 13' 4" X 8' 8" 8' 6" X 8' 8" BEDROOM

KING STREET WEST



EAST MOUNTAIN KEYPLAN



#### KING HOME 1207 E



1 Bedroom 1 Bathroom

Total Living: 503 ft<sup>2</sup>

Interior Living: 503 ft<sup>2</sup>

Exterior Living: N/A

LIVING/ DINING 13' 4" X 8' 8" BEDROOM 8' 6" X 8' 8"

KING STREET WEST



EAST MOUNTAIN KEYPLAN



#### KING HOME 1206 E



Total Living: 495 ft<sup>2</sup>

1 Bedroom

6

1BD.78

Interior Living: 495 ft<sup>2</sup>

Exterior Living: N/A

8' 2" X 13' 0" LIVING DINING 7' 6" X 8' 7" 9' 1" X 8' 8" BEDROOM

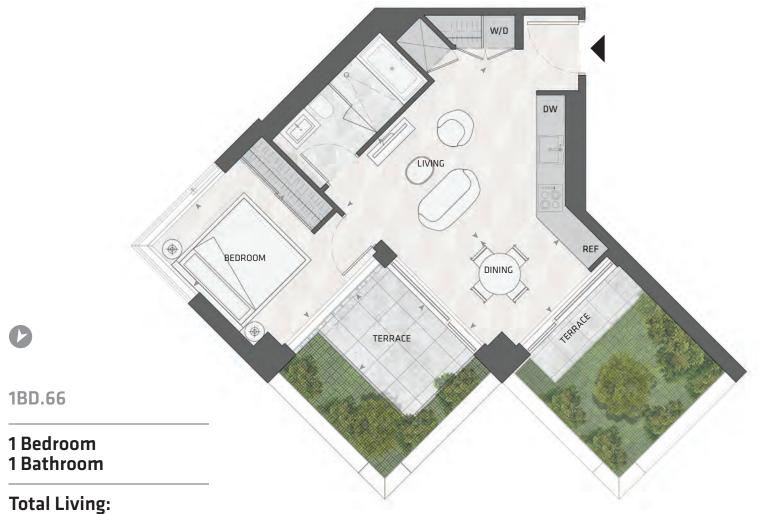
#### KING STREET WEST



EAST MOUNTAIN KEYPLAN



#### KING HOME 1117 E



Total Living: 883 ft<sup>2</sup>

Interior Living: 596 ft²

Exterior Living: 287 ft<sup>2</sup>

15' 6" X 9' 7" LIVING 9' 1" X 8' 2" DINING BEDROOM 9' 4" X 11' 10" 6' 8" X 9' 1" TERRACE

KING STREET WEST

COURTYARD

EAST MOUNTAIN KEYPLAN



# KING HOME 1116 E



LIVING/ DINING 16' 4" X 12' 0" 11' 2" X 9' 1" BEDROOM **TERRACE A** 9' 1" X 9' 1" 9' 1" X 6' 8" **TERRACE B** 

EAST MOUNTAIN KEYPLAN



#### KING HOME 1109 E



1 Bedroom 1 Bathroom

Total Living: 503 ft<sup>2</sup>

Interior Living: 503 ft<sup>2</sup>

Exterior Living: N/A

LIVING/ DINING 13' 4" X 8' 8" 8' 6" X 8' 8" BEDROOM



KING STREET WEST

EAST MOUNTAIN KEYPLAN



#### KING HOME 1108 E



1 Bathroom

1 Bedroom

C

1BD.78

Total Living: 496 ft<sup>2</sup>

Interior Living: 496 ft<sup>2</sup>

Exterior Living: N/A

8' 2" X 13' 0" LIVING DINING 7' 6" X 8' 7" 9' 1" X 8' 8" BEDROOM

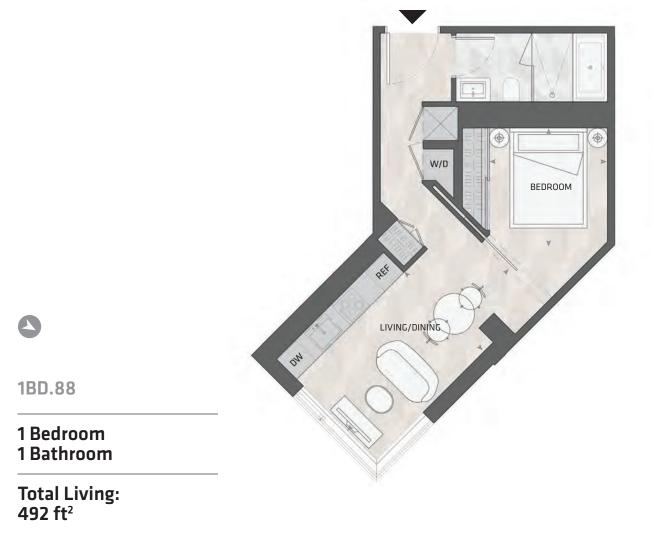
#### KING STREET WEST



EAST MOUNTAIN KEYPLAN



# KING HOWE 350 E



Interior Living: 492 ft²

Exterior Living: N/A

KING STREET WEST



LIVING/ DINING 16' 6" X 8' 2" 8' 6" X 8' 9" BEDROOM

EAST MOUNTAIN KEYPLAN







0

1BD.50

1 Bedroom 1 Bathroom

Total Living: 644 ft<sup>2</sup>

Interior Living: 556 ft<sup>2</sup>

Exterior Living: 88 ft<sup>2</sup>

15' 0" X 7' 8" LIVING 6' 6" X 9' 11" DINING BEDROOM 11' 8" X 9' 10" 13' 0" X 7' 9" BALCONY

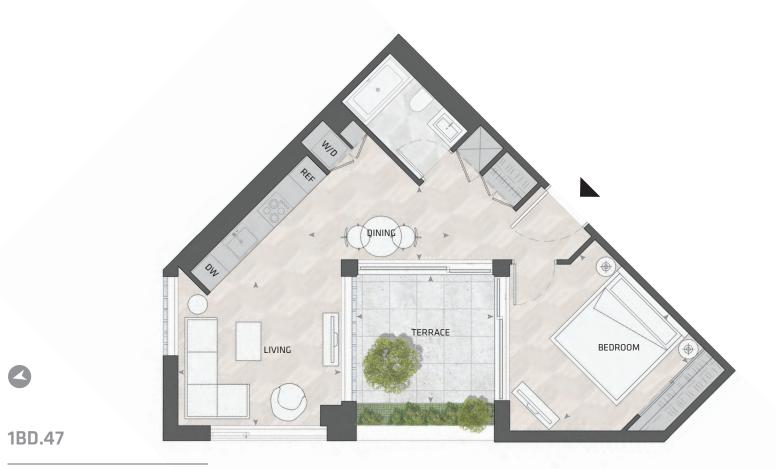


KING STREET WEST

EAST MOUNTAIN KEYPLAN



#### KING HOME 1006 E



1 Bedroom 1 Bathroom

Total Living: 748 ft<sup>2</sup>

Interior Living: 628 ft<sup>2</sup>

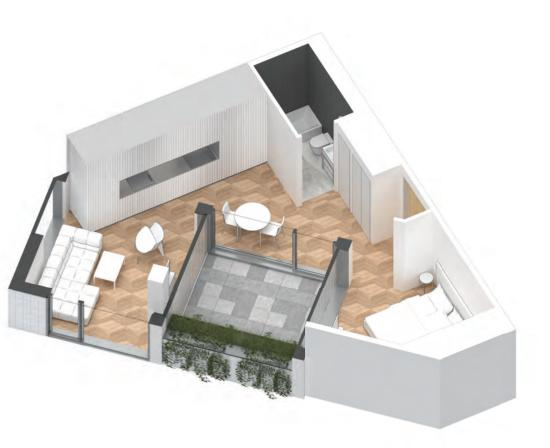
Exterior Living: 120 ft<sup>2</sup>

LIVING 11' 1" X 10' 11" 12' 0" X 5' 4" DINING BEDROOM 11' 1" X 8' 11" TERRACE 10' 0" X 9' 1"



KING STREET WEST

EAST MOUNTAIN KEYPLAN



# KING HOME 1008 E



Interior Living: 495 ft<sup>2</sup>

Exterior Living: N/A

8' 2" X 13' 0" LIVING DINING 7' 6" X 8' 7" 9' 1" X 8' 8" BEDROOM

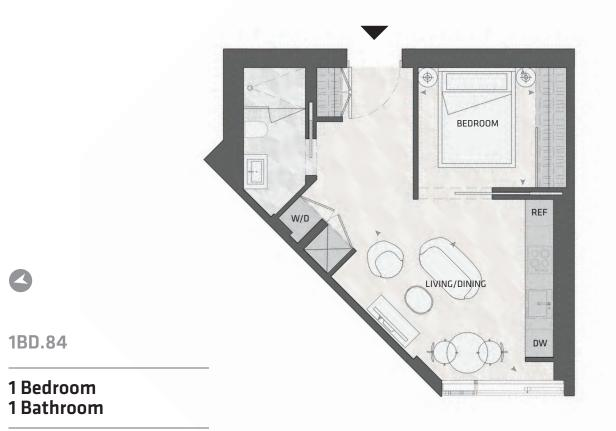
KING STREET WEST



EAST MOUNTAIN KEYPLAN



#### KING HOME 1009 E



Total Living: 503 ft<sup>2</sup>

Interior Living: 503 ft<sup>2</sup>

Exterior Living: N/A

LIVING/ DINING 13' 4" X 8' 8" BEDROOM 8' 6" X 8' 8"

KING STREET WEST



EAST MOUNTAIN KEYPLAN



# KING HOME 1017 E



LIVING/ 16' 3" X 11' 2" DINING BEDROOM 11' 2" X 9' 10" 9' 1" X 9' 1" TERRACE

EAST MOUNTAIN KEYPLAN



## KING HOME 1103 E



11' 8" X 15' 7" 14' 1" X 9' 10" 11' 0" X 4' 11"

EAST MOUNTAIN KEYPLAN

COURTYARD

LIVING/

DINING

BEDROOM

BALCONY







Interior Living: 549 ft<sup>2</sup>

Exterior Living: 143 ft<sup>2</sup>

10' 10" X 11' 1" LIVING 12' 0" X 6' 2" DINING BEDROOM 9' 0" X 8' 9" 9' 1" X 9' 1" TERRACE



KING STREET WEST

EAST MOUNTAIN KEYPLAN



## KING HOME SO1 E



Interior Living: 852 ft²

Exterior Living: 62 ft<sup>2</sup>

9' 3" X 11' 11" LIVING 11' 4" X 11' 0" DINING 10' 4" X 11' 11" BEDROOM ATELIER 5' 5" x 6' 0" 4' 11" X 9' 3" BALCONY

COURTYARD

KING STREET WEST

EAST MOUNTAIN KEYPLAN



### KING HOME 503 E



11' 8" x 9' 7" LIVING 10' 5" X 8' 0" DINING 11' 7" X 9' 5" BEDROOM ATELIER 7' 1" X 4' 8" 11' 0" X 4' 11" BALCONY

EAST MOUNTAIN KEYPLAN



## KING HOME 507 E



#### 1BD.06

#### 1 Bedroom + Atelier 1 Bathroom

Total Living: 726 ft<sup>2</sup>

Interior Living: 593 ft<sup>2</sup>

Exterior Living: 132 ft<sup>2</sup>

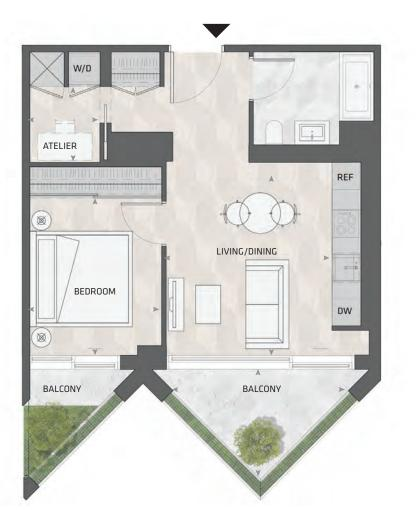
LIVING/

12' 0" X 13' 0" DINING 9' 6" X 11' 4" BEDROOM ATELIER 5' 1" X 5' 6" BALCONY 13' O" X 7' 9"



KING STREET WEST

EAST MOUNTAIN KEYPLAN





## KING HOME SOB E

C

1BD.06

1 Bedroom + Atelier 1 Bathroom

Total Living: 727 ft<sup>2</sup>

Interior Living: 595 ft<sup>2</sup>

Exterior Living: 132 ft<sup>2</sup>

LIVING/ DINING BEDROOM

9' 6" X 11' 4" ATELIER 5' 1" X 5' 6" 13' O" X 7' 9" BALCONY

12' 0" X 13' 0"



KING STREET WEST



EAST MOUNTAIN KEYPLAN



## KING Home Gos e



All dimensions and specifications are approximate. Certain plans are reverse or mirror image. Balcony square footages are estimated and may vary from that stated. Please see Sales Representative for details. Furniture not included. Refer to key plan for unit location and orientation. E. & O.E.

EAST MOUNTAIN KEYPLAN

COURTYARD

11' 2" X 9' 7"

10' 5" X 8' 1"

11' 7" X 9' 5"

7' 1" X 4' 8"

11' 0" X 4' 11"

LIVING

DINING

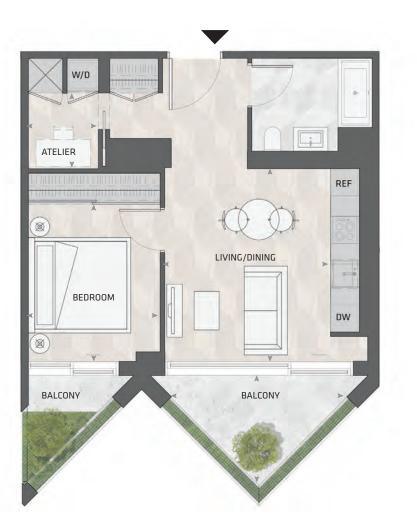
BEDROOM

ATELIER

BALCONY



# KING HOME 607 E



1BD.06

C

#### 1 Bedroom + Atelier 1 Bathroom

Total Living: 726 ft<sup>2</sup>

Interior Living: 593 ft<sup>2</sup>

Exterior Living: 132 ft<sup>2</sup>

LIVING/ DINING

12' 0" X 13' 0" 9' 6" X 11' 4" BEDROOM ATELIER 5' 1" X 5' 6" BALCONY 13' O" X 7' 9"



KING STREET WEST

EAST MOUNTAIN KEYPLAN



## KING HOME 608 E



1BD.06

1 Bedroom + Atelier 1 Bathroom

#### Total Living: 726 ft<sup>2</sup>

Interior Living: 593 ft<sup>2</sup>

#### Exterior Living: 132 ft<sup>2</sup>

LIVING/ 12' 0" X 13' 0" DINING BEDROOM 9' 6" X 11' 4" ATELIER 5' 1" X 5' 6" 13' O" X 7' 9" BALCONY



KING STREET WEST



EAST MOUNTAIN KEYPLAN



### KING HOME 616 E



Total Living: 806 ft<sup>2</sup>

Interior Living: 643 ft²

#### Exterior Living: 163 ft<sup>2</sup>

LIVING	10' 3" X 8' 3"
DINING	8' 6" X 6' 5"
BEDROOM	12' 1" X 10' 8"
ATELIER	6' 10" X 7' 6"
BALCONY	13' O" X 7' 9"

KING STREET WEST



EAST MOUNTAIN KEYPLAN



# KING HOME 617 E



Total Living: 775 ft<sup>2</sup>

Interior Living: 598 ft<sup>2</sup>

Exterior Living: 177 ft<sup>2</sup>

LIVING/ 10' 9" X 12' 10" DINING 8' 7" X 10' 2" BEDROOM ATELIER 6' 0" X 6' 2" 13' O" X 7' 9" BALCONY



EAST MOUNTAIN KEYPLAN



## KING HOME 706 E



#### 1BD.06

C

1 Bedroom + Atelier

Total Living: 726 ft<sup>2</sup>

1 Bathroom

Interior Living: 593 ft<sup>2</sup>

Exterior Living: 132 ft<sup>2</sup>

LIVING/ DINING

12' 0" X 13' 0" 9' 6" X 11' 4" BEDROOM ATELIER 5' 1" X 5' 6" BALCONY 13' O" X 7' 9"



KING STREET WEST

EAST MOUNTAIN KEYPLAN



#### KING HOME 715 E



Exterior Living: 163 ft<sup>2</sup>

LIVING	10' 3" X 8' 3"
DINING	8' 6" X 6' 5"
BEDROOM	12' 1" X 10' 8"
ATELIER	6'10" X 7' 6"
BALCONY	13' O" X 7' 9"

KING STREET WEST



EAST MOUNTAIN KEYPLAN



# KING HOME 719 E



LIVING/ DINING 14' 7" x 11' 11" 10' 6" x 9' 5" BEDROOM ATELIER 5' 8" X 5' 1" 6' 8" x 8' 3" TERRACE

EAST MOUNTAIN KEYPLAN



## KING HOME 723 E



#### Exterior Living: 72 ft<sup>2</sup>

11' 4" X 9' 7" LIVING 10' 5" X 7' 10" DINING 11' 7" X 9' 5" BEDROOM ATELIER 6' 0" X 4' 8" BALCONY 11' 0" X 4' 11"

KING STREET WEST



EAST MOUNTAIN KEYPLAN



## KING HOME 806 E



1BD.06

1 Bedroom + Atelier 1 Bathroom

Total Living: 726 ft<sup>2</sup>

Interior Living: 593 ft<sup>2</sup>

Exterior Living: 132 ft<sup>2</sup>

LIVING/ 12' 0" X 13' 0" DINING 9' 6" X 11' 4" BEDROOM ATELIER 5' 1" X 5' 6" BALCONY 13' O" X 7' 9"



KING STREET WEST



EAST MOUNTAIN KEYPLAN



## KING HOME 815 E



EAST MOUNTAIN KEYPLAN

8' 6" X 6' 5"

12' 1" X 10' 8"

6' 10" X 7' 6"

13' O" X 7' 9"

DINING

BEDROOM

ATELIER

BALCONY



## KING HOWE 855 E



EAST MOUNTAIN KEYPLAN

BALCONY

11' 0" X 4' 11"



#### КІЛ**Б** номе 903 е



EAST MOUNTAIN KEYPLAN

LIVING 12' 0" X 9' 10" DINING 11' 3" X 8' 6" BEDROOM 11' 10" X 11' 10" ATELIER 7' 9" X 4' 8" BALCONY 11' 0" X 4' 11"

151



## KING HOME 915 E



Interior Living: 576 ft²

Exterior Living: 163 ft<sup>2</sup>

LIVING/ 15' 8" X 12' 10" DINING BEDROOM 8' 9" X 8' 8" ATELIER 7' 0" X 6' 2" 13' O" X 7' 9" BALCONY



EAST MOUNTAIN KEYPLAN



# KING HOME 921 E



EAST MOUNTAIN KEYPLAN

COURTYARD

11' 4" X 9' 7"

11' 7" X 9' 5"

6' 0" X 4' 8"

11' 0" X 4' 11"

10' 5" X 7' 10"

LIVING

DINING

BEDROOM

ATELIER

BALCONY



# KING HOME 1003 E





## KING HOME 1016 E



EAST MOUNTAIN KEYPLAN



## KING HOME 1018 E





## KING HOME 1020 E



11' 4" X 9' 7" LIVING 10' 5" X 7' 10" DINING 11' 7" X 9' 5" BEDROOM ATELIER 6' 0" X 4' 8" BALCONY 11' 0" X 4' 11"

EAST MOUNTAIN KEYPLAN



#### KING HOME 1106 E





0

1BD.51

1 Bedroom + Atelier 1 Bathroom

Total Living: 781 ft<sup>2</sup>

Interior Living: 614 ft²

Exterior Living: 167 ft<sup>2</sup>

11' 2" X 9' 2" LIVING 7' 9" X 8' 0" DINING 9' 10" X 11' 9" BEDROOM ATELIER 5' 0" X 4' 6" 8' 3" X 6' 8" TERRACE

KING STREET WEST



EAST MOUNTAIN KEYPLAN



## KING HOME 1119 E



Interior Living: 647 ft²

Exterior Living: 72 ft<sup>2</sup>

11' 4" X 9' 7" LIVING 10' 5" X 7' 10" DINING 11' 7" X 9' 5" BEDROOM ATELIER 6' 0" X 4' 8" BALCONY 11' 0" X 4' 11"

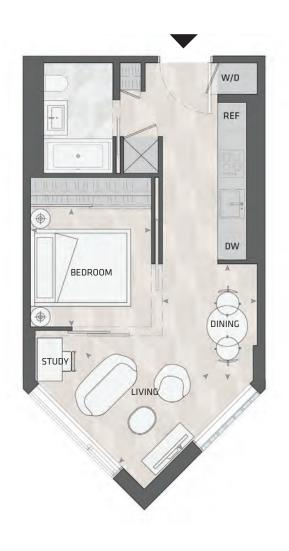
KING STREET WEST



EAST MOUNTAIN KEYPLAN



#### KING HOME 1209 E



1BD.77

1 Bedroom + Atelier 1 Bathroom

#### Total Living: 484 ft<sup>2</sup>

Interior Living: 484 ft<sup>2</sup>

Exterior Living: N/A

8' 8" X 9' 5" LIVING DINING 6' 7" X 9' 3" 8' 9" X 8' 6" BEDROOM

KING STREET WEST



EAST MOUNTAIN KEYPLAN



# KING HOME 1511 E



EAST MOUNTAIN KEYPLAN

BALCONY



# KING HOME 611 E

1BD.77

1 Bedroom + Study 1 Bathroom

#### Total Living: 484 ft<sup>2</sup>

Interior Living: 484 ft<sup>2</sup>

Exterior Living: N/A

8' 8" X 9' 5" LIVING DINING 6'7" X 9'3" 8' 9" X 8' 6" BEDROOM



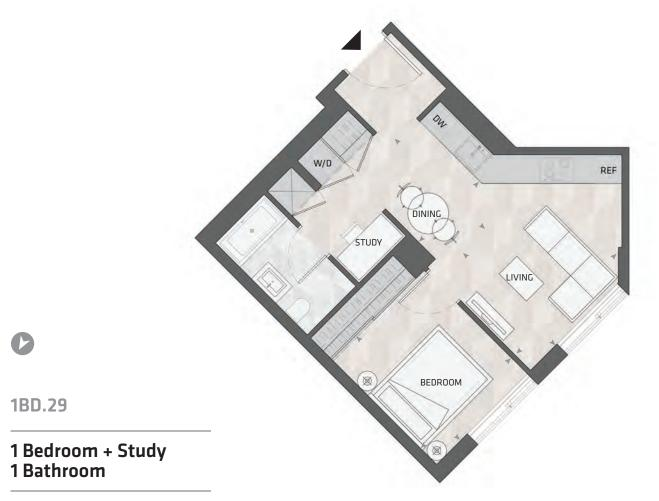
KING STREET WEST



EAST MOUNTAIN KEYPLAN



#### KING HOME 509 E



Total Living: 545 ft<sup>2</sup>

Interior Living: 545 ft<sup>2</sup>

Exterior Living: N/A

10' 6" X 8' 5" LIVING DINING 6' 5" X 9' 5" 9' 7" X 10' 8" BEDROOM

KING STREET WEST



EAST MOUNTAIN KEYPLAN



# KING HOME 612 E



1BD.77

1 Bedroom + Study 1 Bathroom

#### Total Living: 484 ft<sup>2</sup>

Interior Living: 484 ft<sup>2</sup>

Exterior Living: N/A

8' 8" X 9' 5" LIVING DINING 6'7" X 9'3" 8' 9" X 8' 6" BEDROOM



KING STREET WEST



EAST MOUNTAIN KEYPLAN



## KING HOME 625 E





#### KING HOME 1508 E



1BD.77

1 Bedroom + Study 1 Bathroom

#### Total Living: 484 ft<sup>2</sup>

Interior Living: 484 ft<sup>2</sup>

Exterior Living: N/A

8' 8" X 9' 5" LIVING DINING 6' 7" X 9' 3" 8' 9" X 8' 6" BEDROOM



KING STREET WEST

EAST MOUNTAIN KEYPLAN



### KING HOME 1507 E

V W/D REF DW BEDROOM DINING יחטדא

1BD.77

•

#### 1 Bedroom + Study 1 Bathroom

Total Living: 484 ft<sup>2</sup>

Interior Living: 484 ft<sup>2</sup>

Exterior Living: N/A

8' 8" X 9' 5" LIVING DINING 6' 7" X 9' 3" BEDROOM 8' 9" X 8' 6" COURTYARD

KING STREET WEST

EAST MOUNTAIN KEYPLAN



## KING HOME 1215 E





7' 7" X 15' 6" LIVING 7' 4" X 12' 3" DINING BEDROOM 11' 2" X 9' 7" 4' 11" X 11' 0" BALCONY



EAST MOUNTAIN KEYPLAN

## KING HOME 1112 E

1BD.85

1 Bedroom + Study 1 Bathroom

Total Living: 532 ft<sup>2</sup>

Interior Living: 532 ft<sup>2</sup>

Exterior Living: N/A

11' 3" X 10' 10" LIVING DINING 7' 4" X 9' 3" 8' 6" X 10' 7" BEDROOM



KING STREET WEST

COURTYARD

EAST MOUNTAIN KEYPLAN



# KING HOME 1611 E



EAST MOUNTAIN KEYPLAN

DINING

BEDROOM

ATELIER

BALCONY

11' 2" X 9' 7"

4' 11" X 5' 2"

4' 11" X 11' 0"



#### KING HOME 1608 E



1BD.77

#### 1 Bedroom + Study 1 Bathroom

Total Living: 484 ft<sup>2</sup>

Interior Living: 484 ft<sup>2</sup>

Exterior Living: N/A

8' 8" X 9' 5" LIVING DINING 6' 7" X 9' 3" 8' 9" X 8' 6" BEDROOM

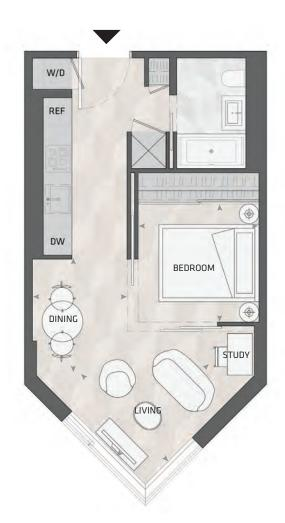


KING STREET WEST

EAST MOUNTAIN KEYPLAN



#### KING HOME 1607 E





1BD.77

#### 1 Bedroom + Study 1 Bathroom

Total Living: 484 ft<sup>2</sup>

Interior Living: 484 ft<sup>2</sup>

Exterior Living: N/A

8' 8" X 9' 5" LIVING DINING 6' 7" X 9' 3" 8' 9" X 8' 6" BEDROOM



KING STREET WEST

EAST MOUNTAIN KEYPLAN



#### KING HOME 1208 E

REF DW BEDROOM DINING

1BD.77

1 Bedroom + Study 1 Bathroom

#### Total Living: 484 ft<sup>2</sup>

Interior Living: 484 ft<sup>2</sup>

Exterior Living: N/A

8' 8" X 9' 5" LIVING DINING 6' 7" X 9' 3" 8' 9" X 8' 6" BEDROOM

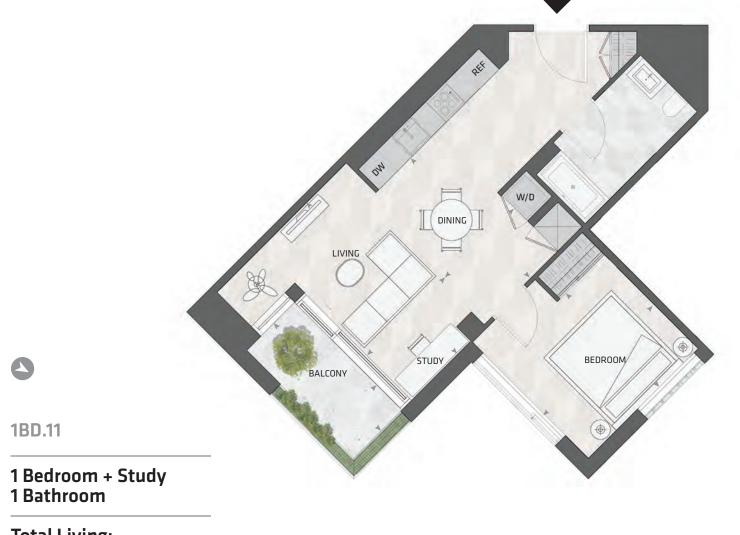


KING STREET WEST

EAST MOUNTAIN KEYPLAN



## KING HOME 1120 E



Total Living: 755 ft<sup>2</sup>

Interior Living: 683 ft²

Exterior Living: 72 ft<sup>2</sup>

7' 7" X 15' 6" LIVING 7' 4" X 12' 3" DINING 11' 2" X 9' 7" BEDROOM ATELIER 4' 11" X 5' 2" 4' 11" X 11' 0" BALCONY

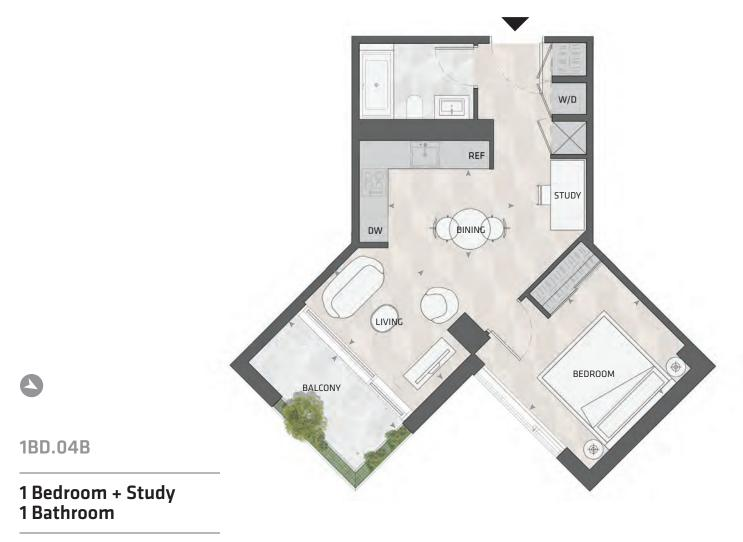
KING STREET WEST



EAST MOUNTAIN KEYPLAN



# KING HOME 1118 E



Total Living: 636 ft<sup>2</sup>

Interior Living: 565 ft<sup>2</sup>

Exterior Living: 72 ft<sup>2</sup>

7' 11" X 11' 2" LIVING 14' 4" X 6' 7" DINING BEDROOM 11' 2" X 9' 10" 4' 11" X 11' 0" BALCONY

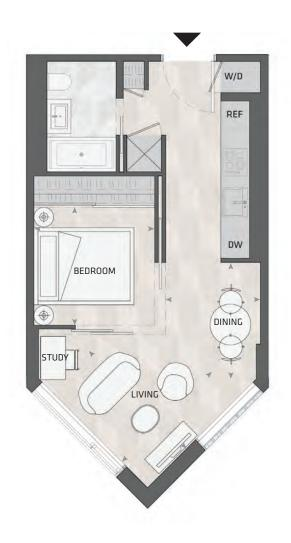
KING STREET WEST



EAST MOUNTAIN KEYPLAN



# KING HOME 1111 E



1BD.77

#### 1 Bedroom + Study 1 Bathroom

Total Living: 484 ft<sup>2</sup>

Interior Living: 484 ft<sup>2</sup>

Exterior Living: N/A

8' 8" X 9' 5" LIVING DINING 6'7" X 9'3" 8' 9" X 8' 6" BEDROOM

KING STREET WEST



EAST MOUNTAIN KEYPLAN



## KING HOME 1110 E

REF DW BEDROOM DINING

1BD.77

1 Bedroom + Study 1 Bathroom

Total Living: 484 ft<sup>2</sup>

Interior Living: 484 ft<sup>2</sup>

Exterior Living: N/A

8' 8" X 9' 5" LIVING DINING 6'7" X 9'3" 8' 9" X 8' 6" BEDROOM

COURTYARD

KING STREET WEST

EAST MOUNTAIN KEYPLAN



# KING HOME 1021 E



7' 4" X 12' 3" DINING 11' 2" X 9' 7" BEDROOM ATELIER 4' 11" X 5' 2" 4' 11" X 11' 0" BALCONY

EAST MOUNTAIN KEYPLAN



# KING HOME 1012 E



1BD.85

1 Bedroom + Study 1 Bathroom

Total Living: 542 ft<sup>2</sup>

Interior Living: 542 ft<sup>2</sup>

Exterior Living: N/A ft<sup>2</sup>

11' 3" X 11' 7" LIVING DINING 7' 4" X 9' 3" 10' 7" x 8' 7" BEDROOM

COURTYARD

KING STREET WEST

EAST MOUNTAIN KEYPLAN





# KING HOME 1019 E



EAST MOUNTAIN KEYPLAN

BALCONY

4' 11" X 11' 0"



## KING HOME 1005 E



Total Living: 1076 ft<sup>2</sup>

Interior Living: 812 ft<sup>2</sup>

Exterior Living: 263 ft<sup>2</sup>

12' 8" X 12' 0" LIVING 10' 9" X 9' 6" DINING 11' 8' X 10' 11" BEDROOM **TERRACE A** 10' 0" X 9' 1" **TERRACE B** 9' 1" X 9' 1"



EAST MOUNTAIN KEYPLAN



8

# KING HOME 1010 E

1BD.77

1 Bedroom + Study 1 Bathroom

#### Total Living: 484 ft<sup>2</sup>

Interior Living: 484 ft<sup>2</sup>

Exterior Living: N/A

8' 8" X 9' 5" LIVING DINING 6'7" X 9'3" 8' 9" X 8' 6" BEDROOM



KING STREET WEST



EAST MOUNTAIN KEYPLAN



<sup>•</sup> 

# KING HOME 1011 E

REF DW BEDROOM DINING

1BD.77

1 Bedroom + Study 1 Bathroom

#### Total Living: 484 ft<sup>2</sup>

Interior Living: 484 ft<sup>2</sup>

Exterior Living: N/A

8' 8" X 9' 5" LIVING DINING 6'7" X 9'3" 8' 9" X 8' 6" BEDROOM

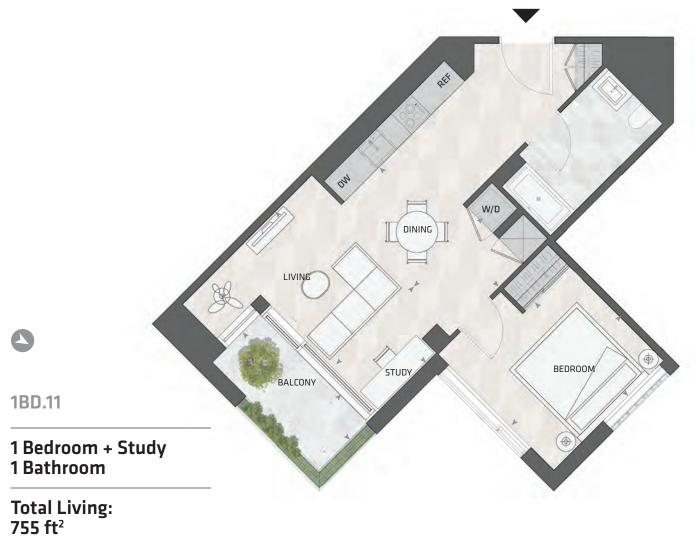
KING STREET WEST

COURTYARD

EAST MOUNTAIN KEYPLAN



## KING HOWE 355 E



Interior Living: 683 ft²

Exterior Living: 72 ft<sup>2</sup>

7' 7" X 15' 6" LIVING 7' 4" X 12' 3" DINING 11' 2" X 9' 7" BEDROOM ATELIER 4' 11" X 5' 2" 4' 11" X 11' 0" BALCONY

KING STREET WEST



EAST MOUNTAIN KEYPLAN



# KING HOME 918 E



11' 2" X 12' 0" LIVING DINING 10'10" X 7'8" 9' 3" X 11' 2" BEDROOM

EAST MOUNTAIN KEYPLAN



# KING HOME 911 E





1 Bedroom + Study 1 Bathroom

#### Total Living: 484 ft<sup>2</sup>

Interior Living: 484 ft<sup>2</sup>

Exterior Living: N/A

8' 8" X 9' 5" LIVING DINING 6'7" X 9'3" 8' 9" X 8' 6" BEDROOM

KING STREET WEST



EAST MOUNTAIN KEYPLAN



## KING HOME 910 E

1BD.77

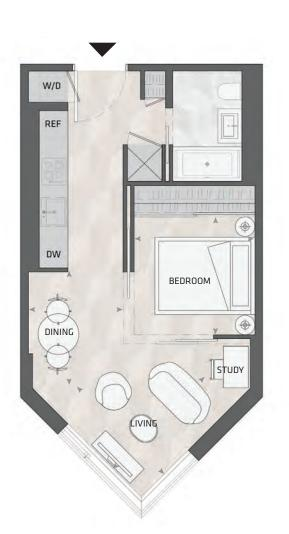
1 Bedroom + Study 1 Bathroom

Total Living: 484 ft<sup>2</sup>

Interior Living: 484 ft<sup>2</sup>

Exterior Living: N/A

8' 8" X 9' 5" LIVING DINING 6'7" X 9'3" 8' 9" X 8' 6" BEDROOM



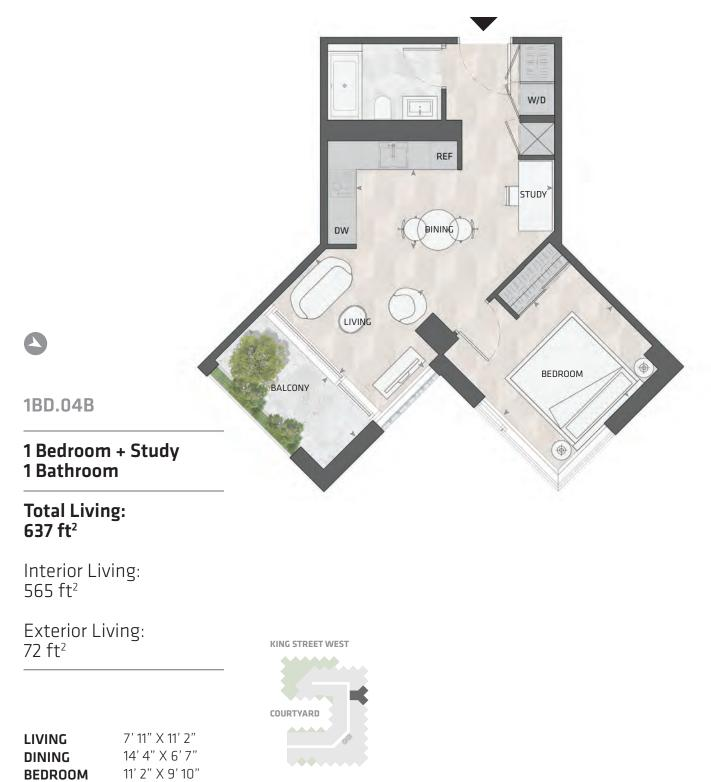
KING STREET WEST



EAST MOUNTAIN KEYPLAN



# KING HOME 821 E



EAST MOUNTAIN KEYPLAN

BALCONY

4' 11" X 11' 0"



## KING HOME 906 E



1BD.13

C

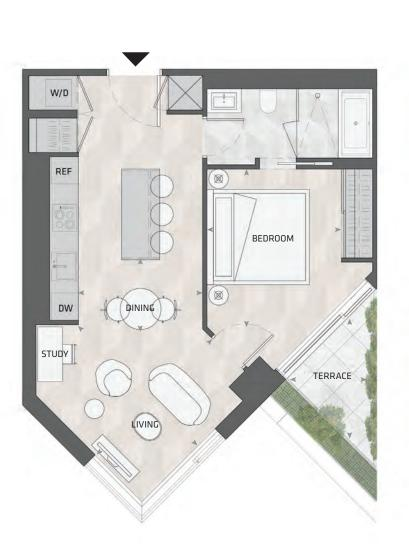
1 Bedroom + Study 1 Bathroom

Total Living: 727 ft<sup>2</sup>

Interior Living: 656 ft<sup>2</sup>

Exterior Living: 72 ft<sup>2</sup>

12' 0" X 12' 9" LIVING 9' 0" X 6' 0" DINING BEDROOM 10' 9" X 10' 4" 6' 4" X 8' 6" TERRACE



KING STREET WEST



EAST MOUNTAIN KEYPLAN



## КІЛ**Б** ноте вез е



All dimensions and specifications are approximate. Certain plans are reverse or mirror image. Balcony square footages are estimated and may vary from that stated. Please see Sales Representative for details. Furniture not included. Refer to key plan for unit location and orientation. E. & O.E.

EAST MOUNTAIN KEYPLAN

COURTYARD

\_\_\_\_

7' 7" X 15' 6"

7' 4" X 12' 3"

11' 2" X 9' 7"

4' 11" X 5' 2"

4' 11" X 11' 0"

LIVING

DINING

BEDROOM

ATELIER

BALCONY



## KING HOME 818 E





# KING HOME 811 E

W/D RE BEDROOM DINING

1BD.77

1 Bedroom + Study 1 Bathroom

#### Total Living: 484 ft<sup>2</sup>

Interior Living: 484 ft<sup>2</sup>

Exterior Living: N/A

8' 8" X 9' 5" LIVING DINING 6'7" X 9'3" 8' 9" X 8' 6" BEDROOM

KING STREET WEST



EAST MOUNTAIN KEYPLAN



## KING HOME 710 E

1BD.77

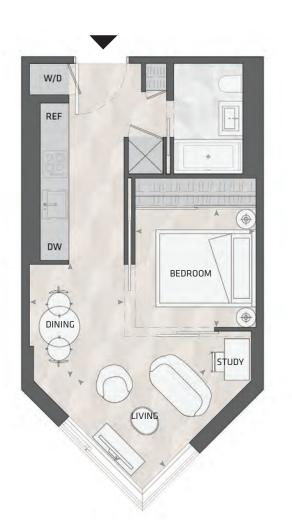
#### 1 Bedroom + Study 1 Bathroom

#### Total Living: 484 ft<sup>2</sup>

Interior Living: 484 ft<sup>2</sup>

Exterior Living: N/A

8' 8" X 9' 5" LIVING DINING 6'7" X 9'3" 8' 9" X 8' 6" BEDROOM



KING STREET WEST

COURTYARD

EAST MOUNTAIN KEYPLAN



## KING HOME 810 E

1BD.77

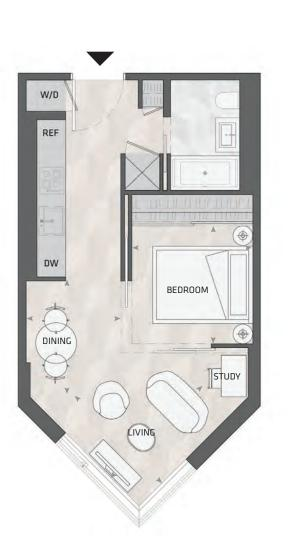
1 Bedroom + Study 1 Bathroom

Total Living: 484 ft<sup>2</sup>

Interior Living: 484 ft<sup>2</sup>

Exterior Living: N/A

8' 8" X 9' 5" LIVING DINING 6'7" X 9'3" 8' 9" X 8' 6" BEDROOM



KING STREET WEST

COURTYARD

EAST MOUNTAIN KEYPLAN



## KING HOME BOS E



EAST MOUNTAIN KEYPLAN

TERRACE

9' 1" X 9' 1"



# KING HOME 711 E

DV BEDROOM DININ



#### 1 Bedroom + Study 1 Bathroom

#### Total Living: 484 ft<sup>2</sup>

Interior Living: 484 ft<sup>2</sup>

Exterior Living: N/A

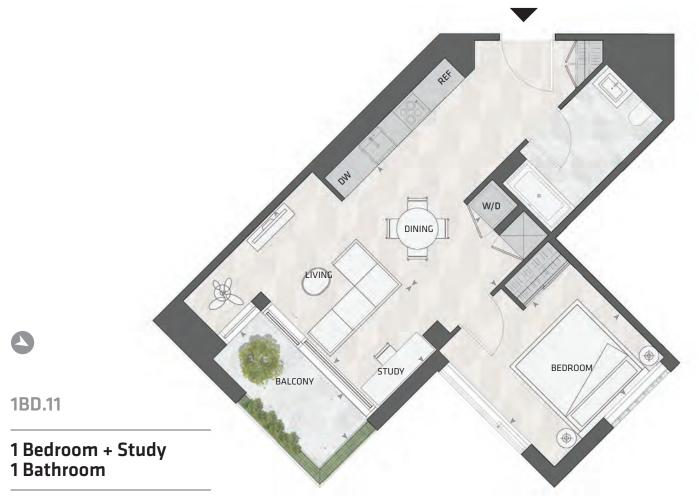
LIVING	8' 8" X 9' 5"
DINING	6' 7" X 9' 3"
BEDROOM	8' 9" X 8' 6"

KING STREET WEST

EAST MOUNTAIN KEYPLAN



## KING HOME 725 E



Total Living: 755 ft<sup>2</sup>

Interior Living: 683 ft<sup>2</sup>

Exterior Living: 72 ft<sup>2</sup>

7' 7" X 15' 6" LIVING 7' 4" X 12' 3" DINING BEDROOM 11' 2" X 9' 7" 4' 11" X 11' 0" BALCONY

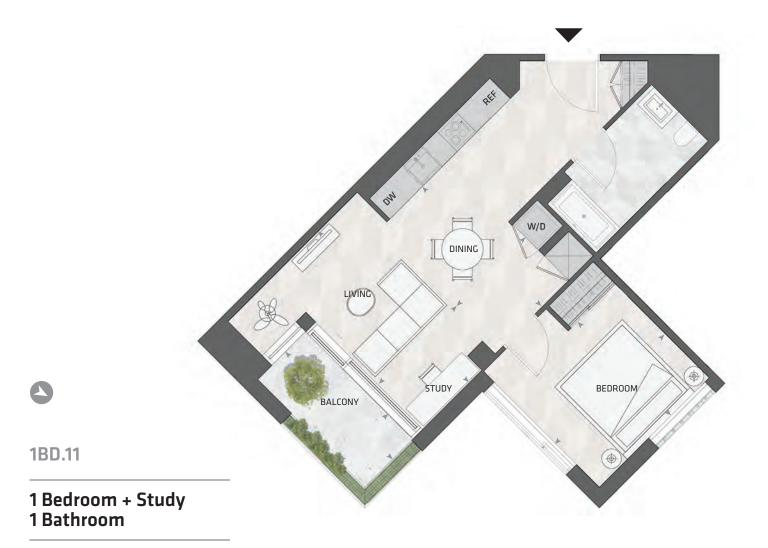
KING STREET WEST



EAST MOUNTAIN KEYPLAN



## KING HOME 1512 E



Total Living: 755 ft<sup>2</sup>

Interior Living: 683 ft²

Exterior Living: 72 ft<sup>2</sup>

7' 7" X 15' 6" LIVING 7' 4" X 12' 3" DINING 11' 2" X 9' 7" BEDROOM ATELIER 4' 11" X 5' 2" 4' 11" X 11' 0" BALCONY

KING STREET WEST

COURTYARD

EAST MOUNTAIN KEYPLAN



## KING HOME 718 E



C

1BD.21

1 Bedroom + Study 1 Bathroom

Total Living: 642 ft<sup>2</sup>

Interior Living: 642 ft<sup>2</sup>

Exterior Living: N/A

10' 11" x 13' 6" LIVING DINING 9' 11" x 12' 3" 9' 9" x 10' 6" BEDROOM

KING STREET WEST



EAST MOUNTAIN KEYPLAN



## KING HOME 722 E



COURTYARD

EAST MOUNTAIN KEYPLAN

7' 11" X 11' 2"

14' 4" X 6' 7"

11' 2" X 9' 10"

4' 11" X 11' 0"

LIVING

DINING

BEDROOM

BALCONY



#### KING HOME 603 E



2BD.47

#### 2 Bedroom + Atelier 2 Bathroom

#### Total Living: 1003 ft<sup>2</sup>

Interior Living: 931 ft<sup>2</sup>

#### Exterior Living: 72 ft<sup>2</sup>

11' 5" X 11' 2"
11' 4" X 7' 8"
8' 11" X 11' 9"
11' 7" X 9' 2"
5' 6" X 7' 1"
4' 11" X 11' 0"

KING STREET WEST



EAST MOUNTAIN KEYPLAN



# KING HOME 621 E



Total Living: 1019 ft<sup>2</sup>

Interior Living: 875 ft²

Exterior Living: 143 ft<sup>2</sup>

LIVING/

15' 3" X 10' 10" DINING 9' 10" X 10' 7" MASTER BD BEDROOM 2 9' 4" X 10' 10" ATELIER 4' 2" X 3' 10" 9' 1" X 6' 8" TERRACE

KING STREET WEST



EAST MOUNTAIN KEYPLAN



## KING HOME 919 E



#### 8' 5" X 7' 10" DINING MASTER BD 11' 10" X 10' 2" **BEDROOM 2** 9' 10" 10' 10" ATELIER 5' 4" X 4' 6" 4' 11" X 11' 0" BALCONY

EAST MOUNTAIN KEYPLAN

LIVING

C

2BD.57



# KING HOME 1210 E



3BD.17

3 Bedroom + Atelier 2 Bathroom

Total Living: 1517 ft<sup>2</sup>

Interior Living: 1183 ft²

#### Exterior Living: 334 ft<sup>2</sup>

LIVING	12' 8" X 12' 8"
DINING	11' 9" X 9' 11"
MASTER BD	10' 11" X 10' 6"
BEDROOM 2	8' 9" X 8' 6"
BEDROOM 3	13' 2" X 8' 8"
ATELIER	5' 6" X 5' 6"
TERRACE A	9' 1" X 6' 8"
TERRACE B	8' 3" X 6' 8"

KING STREET WEST



EAST MOUNTAIN KEYPLAN



# KING HOME 653 E



Total Living: 979 ft<sup>2</sup>

Interior Living: 907 ft<sup>2</sup>

Exterior Living: 72 ft<sup>2</sup>

11' 5" X 7' 4" LIVING 12' 8" X 7' 9" DINING 8' 10" X 11' 3" MASTER BD **BEDROOM 2** 8' 10" X 10' 6" BALCONY 11' 0" X 4' 11"

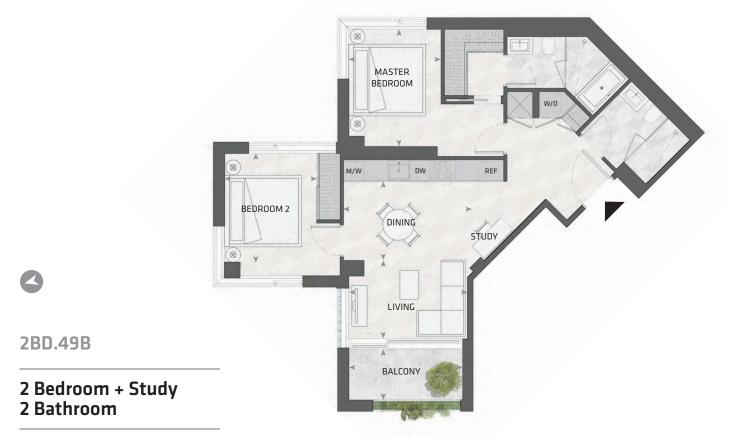
KING STREET WEST



EAST MOUNTAIN KEYPLAN



# KING HOME 721 E



Total Living: 973 ft<sup>2</sup>

Interior Living: 902 ft<sup>2</sup>

Exterior Living: 71 ft<sup>2</sup>

11' 5" X 7' 4" LIVING 12' 8" X 7' 9" DINING 8' 10" X 11' 3" MASTER BD **BEDROOM 2** 8' 10" X 10' 6" BALCONY 11' 0" X 4' 11"

KING STREET WEST



EAST MOUNTAIN KEYPLAN



# KING HOWE 850 E



Interior Living: 907 ft²

#### Exterior Living: 72 ft<sup>2</sup>

LIVING	11' 5" X 7' 4"
DINING	12' 8" X 7' 9"
MASTER BD	8' 10" X 11' 3"
BEDROOM 2	8' 10" X 10' 6"
BALCONY	11' 0" X 4' 11"

KING STREET WEST



EAST MOUNTAIN KEYPLAN





# KING HOME 916 E



2BD.51

#### 2 Bedroom + Study 2 Bathroom

#### Total Living: 1493 ft<sup>2</sup>

Interior Living: 1039 ft²

#### Exterior Living: 454 ft<sup>2</sup>

LIVING	12' 0" X 10' 2"
DINING	13' 7" X 12' 4"
MASTER BD	9'10" X 10'6"
BEDROOM 2	11' 10" X 9' 1"
TERRACE A	9' 1" X 6' 8"
TERRACE B	6' 8" X 8' 3"

KING STREET WEST



EAST MOUNTAIN KEYPLAN



# KING HOME 1609 E



2 Bedroom + Study 2 Bathroom

Total Living: 1780 ft<sup>2</sup>

Interior Living: 1016 ft²

Exterior Living: 764 ft<sup>2</sup>

LIVING 11' O" x 13' 5" DINING 11' 7" x 11' 11" 10' 8" x 9' 10" MASTER BD **BEDROOM 2** 10' 11" x 11' 7" 6' 8" x 9' 1" **TERRACE A TERRACE B** 9' 1" x 6' 8" **TERRACE C** 20' 4" X 6' 8"

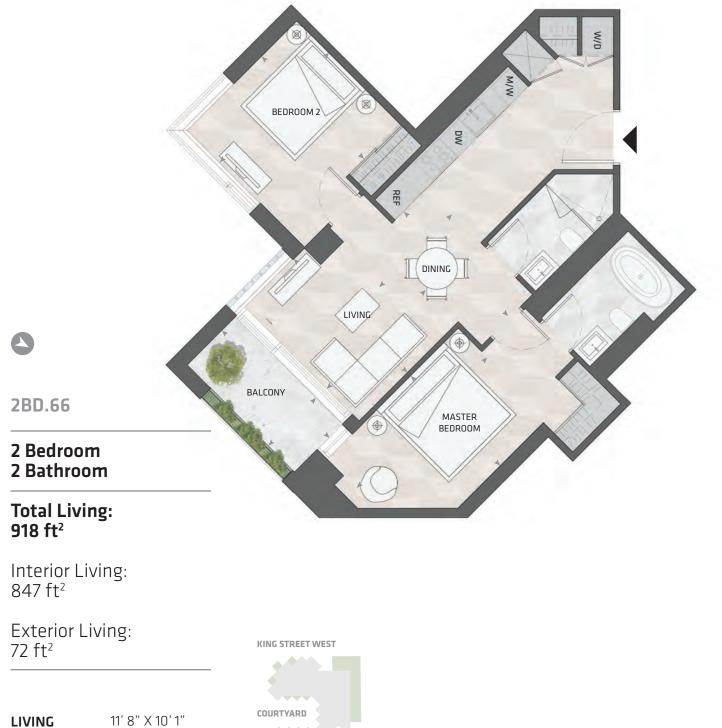
#### KING STREET WEST

COURTYARD

EAST MOUNTAIN KEYPLAN



# KING HOME 502 E



DINING 10' 2" X 7' 6" 9' 2" X 14' 4" MASTER BD **BEDROOM 2** 10' 6" X 11' 2" BALCONY 11' 0" X 4' 11"

EAST MOUNTAIN KEYPLAN



# KING HOME 601 E



2 Bedroom 2 Bathroom

Total Living: 853 ft<sup>2</sup>

Interior Living: 786 ft<sup>2</sup>

Exterior Living: 67 ft<sup>2</sup>

7' 7" X 9' 9" LIVING DINING 8' 1" X 7' 9" 10' 11" X 9' 10" MASTER BD **BEDROOM 2** 9' 8" X 8' 9" 4' 11" X 9' 9" BALCONY

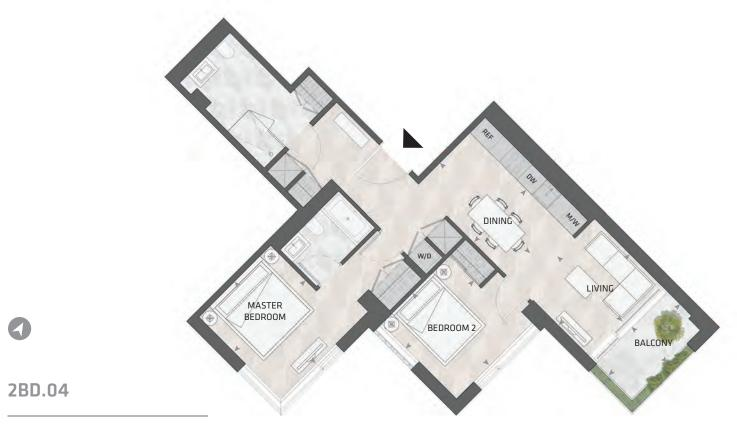
KING STREET WEST



EAST MOUNTAIN KEYPLAN



## KING HOME 602 E



2 Bedroom 2 Bathroom

Total Living: 960 ft<sup>2</sup>

Interior Living: 894 ft<sup>2</sup>

Exterior Living: 67 ft<sup>2</sup>

9' 9" X 8' 11" LIVING DINING 7' 2" X 14' 4" 9' 10" X 11' 2" MASTER BD BEDROOM 2 9' 3" X 10' 3" 9' 9" X 4' 11" BALCONY

KING STREET WEST



EAST MOUNTAIN KEYPLAN



# KING HOME 619 E



EAST MOUNTAIN KEYPLAN

COURTYARD

10' 10" X 10' 1"

10' 2" X 7' 11" 9' 11" X 10' 2"

20' 4" X 6' 8"

LIVING

DINING

MASTER BD

TERRACE

**BEDROOM 2** 9' 6" X 11' 2"



# KING HOME 701 E



2 Bedroom 2 Bathroom

Total Living: 853 ft<sup>2</sup>

Interior Living: 787 ft²

Exterior Living: 67 ft<sup>2</sup>

7' 7" X 9' 9" LIVING DINING 8' 1" X 7' 9" 10' 11" X 9' 10" MASTER BD **BEDROOM 2** 9' 8" X 8' 9" 4' 11" X 9' 9" BALCONY

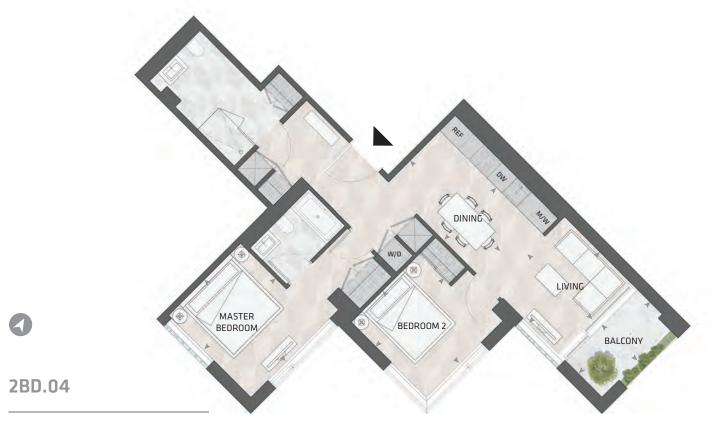
KING STREET WEST



EAST MOUNTAIN KEYPLAN



# KING HOME 702 E



2 Bedroom 2 Bathroom

Total Living: 959 ft<sup>2</sup>

Interior Living: 893 ft<sup>2</sup>

Exterior Living: 67 ft<sup>2</sup>

9' 9" X 8' 11" LIVING DINING 7' 2" X 14' 4" **MASTER BD** 9' 10" X 11' 2" BEDROOM 2 9' 3" X 10' 3" BALCONY 9' 9" X 4' 11"

KING STREET WEST



EAST MOUNTAIN KEYPLAN



# KING HOME 716 E



2 Bedroom 2 Bathroom

Total Living: 1059 ft<sup>2</sup>

Interior Living: 804 ft²

Exterior Living: 255 ft<sup>2</sup>

LIVING	13' 9" x 8' 10"
DINING	8' 0" x 6' 1"
MASTER BD	11' 1' x 10' 9"
BEDROOM 2	9' 8" x 10' 6"
BALCONY	13' 0" x 7' 9"
TERRACE	6' 8" x 8' 3"

KING STREET WEST



EAST MOUNTAIN KEYPLAN



# KING HOME 817 E

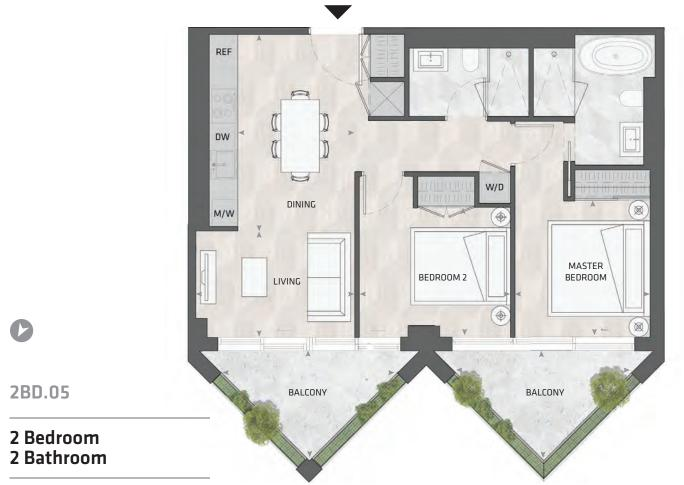


10' 6" X 12' 0" LIVING 7' 5" X 9' 8" DINING 9' 11" X 9' 10" MASTER BD BEDROOM 2 12' 0" X 10' 7" 20' 5" X 6' 8" TERRACE

EAST MOUNTAIN KEYPLAN



# KING HOME 707 E



Total Living: 968 ft<sup>2</sup>

Interior Living: 791 ft<sup>2</sup>

Exterior Living: 177 ft<sup>2</sup>

11' 6" x 7' 8" LIVING DINING 8' 6" x 14' 3" 9' 9" x 9' 10" MASTER BD **BEDROOM 2** 10' 11" x 9' 4" BALCONY 13' O" x 7' 9"

KING STREET WEST



EAST MOUNTAIN KEYPLAN



# KING HOME 717 E





2BD.20

2 Bedroom 2 Bathroom

Total Living: 1230 ft<sup>2</sup>

Interior Living: 943 ft<sup>2</sup>

Exterior Living: 287 ft<sup>2</sup>

13′ 1″ x 12′ 0″ LIVING 10' 3" x 11' 5" DINING 11' 8" x 12' 1" MASTER BD **BEDROOM 2** 10' 4" x 8' 10" 6' 8" x 9' 1" TERRACE



EAST MOUNTAIN KEYPLAN

# KING HOME 801 E



EAST MOUNTAIN KEYPLAN

COURTYARD

7' 7" X 9' 9"

8' 1" X 7' 9" 10' 11" X 9' 10"

4' 11" X 9' 9"

LIVING DINING

MASTER BD

BALCONY

**BEDROOM 2** 9' 8" X 8' 9"



## KING HOME 803 E



2 Bedroom 2 Bathroom

Total Living: 961 ft<sup>2</sup>

Interior Living: 896 ft²

Exterior Living: 65 ft<sup>2</sup>

9' 9" X 8' 11" LIVING DINING 7' 2" X 14' 4" **MASTER BD** 9' 10" X 11' 2" BEDROOM 2 9' 3" X 10' 3" BALCONY 9' 9" X 4' 11"

KING STREET WEST



EAST MOUNTAIN KEYPLAN



# KING HOME 807 E



Total Living: 968 ft<sup>2</sup>

Interior Living: 791 ft²

Exterior Living: 177 ft<sup>2</sup>

	111 ("
LIVING	11' 6" x 7' 8"
DINING	8' 6" x 14' 3"
MASTER BD	9' 9" x 9' 10"
BEDROOM 2	10' 11" x 9' 4"
BALCONY	13' O" x 7' 9"

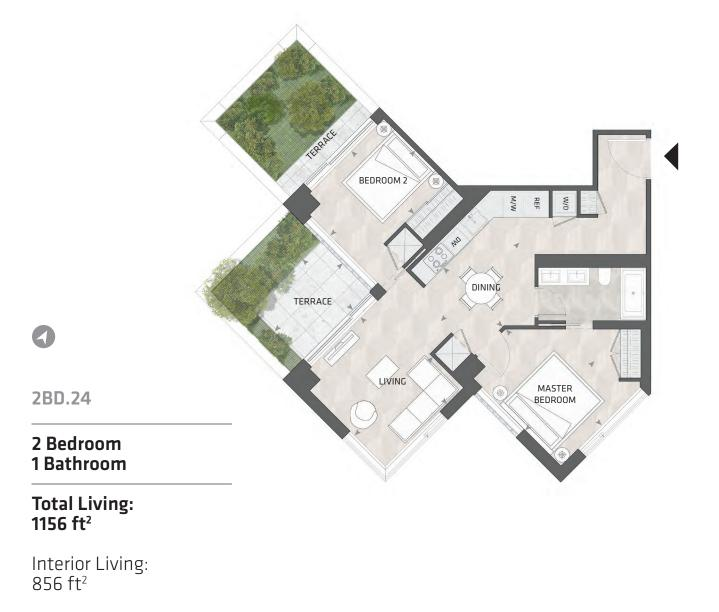
KING STREET WEST



EAST MOUNTAIN KEYPLAN



# KING HOME 816 E



#### Exterior Living: 300 ft<sup>2</sup>

LIVING	10' 7" X 11' 10"
DINING	10' 2" X 9' 3"
MASTER BD	9' 11" X 12' 0"
BEDROOM 2	11' 8" X 8' 6"
TERRACE	9' 1" X 6' 8"

KING STREET WEST



EAST MOUNTAIN KEYPLAN



# KING HOME 901 E



EAST MOUNTAIN KEYPLAN

COURTYARD

7' 7" X 9' 9"

8' 1" X 7' 9" 10' 11" X 9' 10"

4' 11" X 9' 9"

LIVING DINING

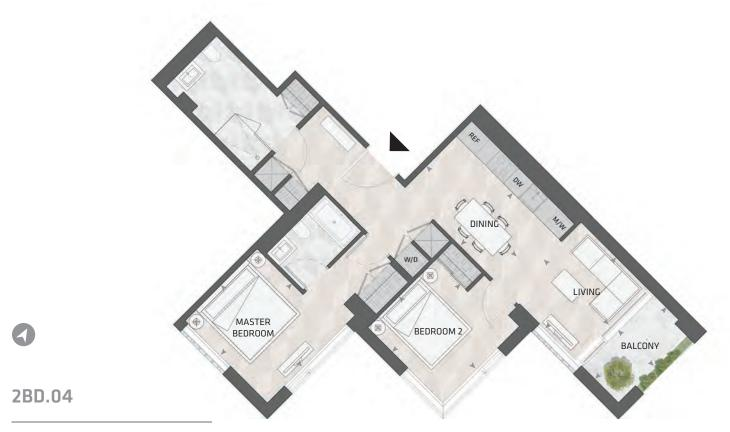
MASTER BD

BALCONY

**BEDROOM 2** 9' 8" X 8' 9"



## KING HOME 903 E



2 Bedroom 2 Bathroom

Total Living: 961 ft<sup>2</sup>

Interior Living: 894 ft<sup>2</sup>

Exterior Living: 67 ft<sup>2</sup>

9' 9" X 8' 11" LIVING DINING 7' 2" X 14' 4" **MASTER BD** 9' 10" X 11' 2" BEDROOM 2 9' 3" X 10' 3" 9' 9" X 4' 11" BALCONY

KING STREET WEST



EAST MOUNTAIN KEYPLAN



# KING HOME 907 E



Total Living: 968 ft<sup>2</sup>

Interior Living: 791 ft<sup>2</sup>

Exterior Living: 177 ft<sup>2</sup>

11' 6" x 7' 8" LIVING DINING 8' 6" x 14' 3" 9' 9" x 9' 10" MASTER BD **BEDROOM 2** 10' 11" x 9' 4" 13' O" x 7' 9" BALCONY

KING STREET WEST



EAST MOUNTAIN KEYPLAN



# KING HOME 905 E



Interior Living: 846 ft<sup>2</sup>

Exterior Living: 72 ft<sup>2</sup>

12' 8" X 13' 0" LIVING DINING 11' 2" X 6' 8" 10' 10" X 11' 5" MASTER BD **BEDROOM 2** 11' 2" X 9' 10" BALCONY 11' 0" X 4' 11"

KING STREET WEST

COURTYARD

EAST MOUNTAIN KEYPLAN



# KING HOME 917 E



2 Bedroom 2 Bathroom

Total Living: 1167 ft<sup>2</sup>

Interior Living: 880 ft²

Exterior Living: 287 ft<sup>2</sup>

LIVING/ DINING 16' 0" X 12' 0" 10' 11" X 12' 0" MASTER BD **BEDROOM 2** 11' 11" X 9' 5" 9'1" X 6' 8" TERRACE





EAST MOUNTAIN KEYPLAN



# KING HOME 1001 E





Total Living: 853 ft<sup>2</sup>

Interior Living: 787 ft²

Exterior Living: 67 ft<sup>2</sup>

1

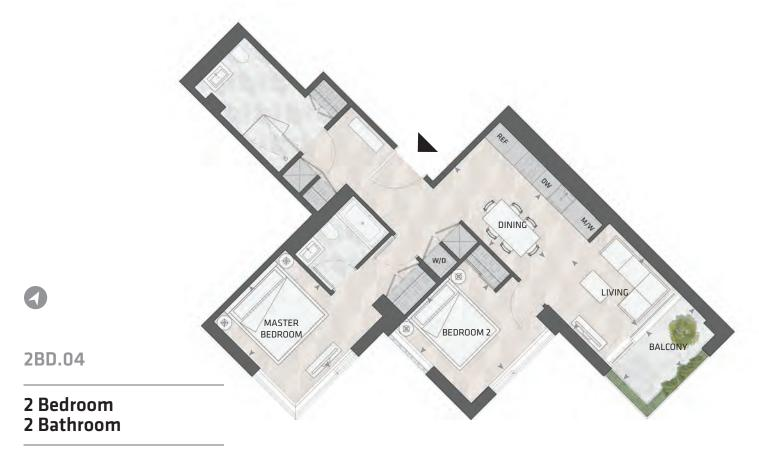
7' 7" X 9' 9" LIVING DINING 8' 1" X 7' 9" 10' 11" X 9' 10" MASTER BD **BEDROOM 2** 9' 8" X 8' 9" 4' 11" X 9' 9" BALCONY

KING STREET WEST



EAST MOUNTAIN KEYPLAN

# KING HOME 1002 E



Total Living: 961 ft<sup>2</sup>

Interior Living: 894 ft<sup>2</sup>

Exterior Living: 67 ft<sup>2</sup>

9' 9" X 8' 11" LIVING DINING 7' 2" X 14' 4" **MASTER BD** 9' 10" X 11' 2" BEDROOM 2 9' 3" X 10' 3" BALCONY 9' 9" X 4' 11"

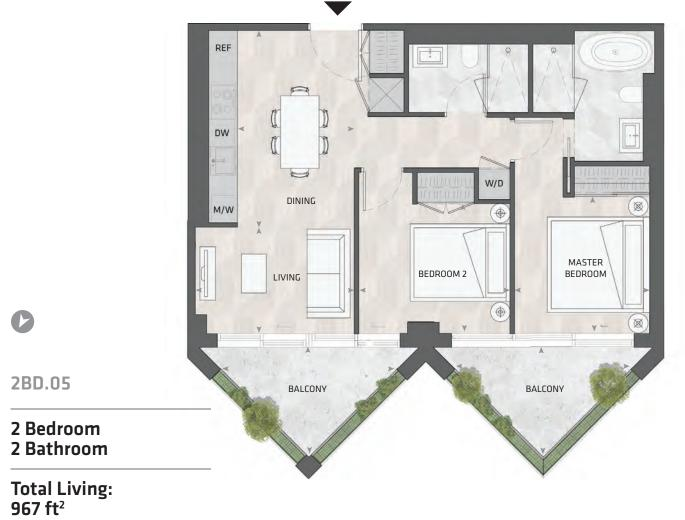
KING STREET WEST

COURTYARD

EAST MOUNTAIN KEYPLAN



# KING HOME 1007 E



Interior Living: 790 ft²

Exterior Living: 178 ft<sup>2</sup>

11' 6" x 7' 8" LIVING DINING 8' 6" x 14' 3" 9' 9" x 9' 10" MASTER BD **BEDROOM 2** 10' 11" x 9' 4" BALCONY 13' O" x 7' 9"

KING STREET WEST COURTYARD

EAST MOUNTAIN KEYPLAN



## KING Home 1102 e





# KING HOME 1510 E



EAST MOUNTAIN KEYPLAN

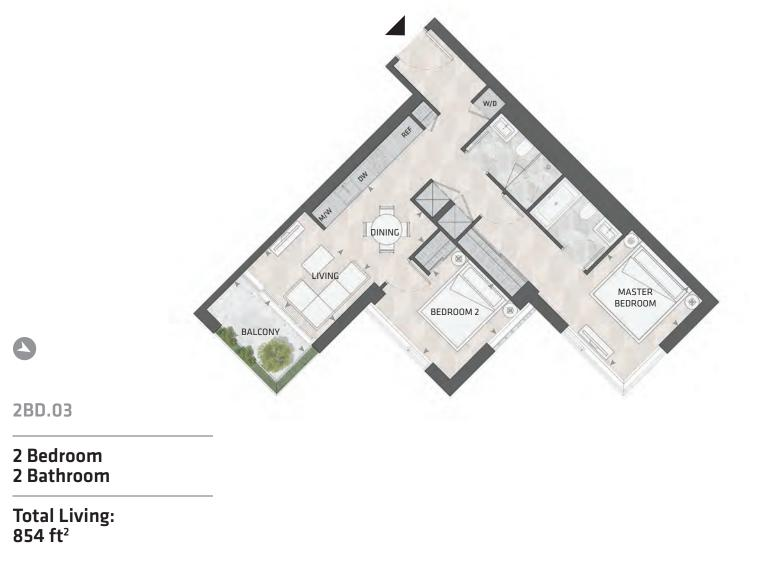
TERRACE

**BEDROOM 2** 11' 2" × 9' 1"

9' 1" X 9' 1"



# KING HOME 1101 E





Interior Living: 787 ft²

Exterior Living: 67 ft<sup>2</sup>

7' 7" X 9' 9" LIVING DINING 8' 1" X 7' 9" 10' 11" X 9' 10" MASTER BD **BEDROOM 2** 9' 8" X 8' 9" 4' 11" X 9' 9" BALCONY

KING STREET WEST



EAST MOUNTAIN KEYPLAN

# KING HOME 1201 E





# KING HOME 1202 E





2 Bedroom 2 Bathroom

Total Living: 961 ft<sup>2</sup>

Interior Living: 895 ft²

Exterior Living: 67 ft<sup>2</sup>

9' 9" X 8' 11" LIVING DINING 7' 2" X 14' 4" 9' 10" X 11' 2" MASTER BD BEDROOM 2 9' 3" X 10' 3" 9' 9" X 4' 11" BALCONY

KING STREET WEST

COURTYARD

EAST MOUNTAIN KEYPLAN



# KING HOME 1212 E





8' 10" X 11' 5" LIVING DINING 10' 1" X 7' 2" 12' 2" X 9' 1" MASTER BD **BEDROOM 2** 11' 5" X 8' 6" BALCONY 4' 11" X 11' 0"

COURTYARD

EAST MOUNTAIN KEYPLAN

# KING HOME 1501 E



2 Bedroom 2 Bathroom

Total Living: 854 ft<sup>2</sup>

Interior Living: 787 ft²

Exterior Living: 67 ft<sup>2</sup>

7' 7" X 9' 9" LIVING DINING 8' 1" X 7' 9" 10' 11" X 9' 10" MASTER BD **BEDROOM 2** 9' 8" X 8' 9" 4' 11" X 9' 9" BALCONY

KING STREET WEST



EAST MOUNTAIN KEYPLAN



# KING HOME 1601 E



2BD.03

2 Bedroom 2 Bathroom

Total Living: 855 ft<sup>2</sup>

Interior Living: 790 ft²

Exterior Living: 65 ft<sup>2</sup>

7' 7" X 9' 9" LIVING DINING 8' 1" X 7' 9" MASTER BD 10' 11" X 9' 10" **BEDROOM 2** 9' 8" X 8' 9" 4' 11" X 9' 9" BALCONY

KING STREET WEST



EAST MOUNTAIN KEYPLAN



# KING HOME 1602 E



2BD.04

2 Bedroom 2 Bathroom

Total Living: 959 ft<sup>2</sup>

Interior Living: 894 ft<sup>2</sup>

Exterior Living: 65 ft<sup>2</sup>

9' 9" X 8' 11" LIVING DINING 7' 2" X 14' 4" 9' 10" X 11' 2" MASTER BD BEDROOM 2 9' 3" X 10' 3" BALCONY 9' 9" X 4' 11"

KING STREET WEST

COURTYARD

EAST MOUNTAIN KEYPLAN



## KING HOME 1502 E

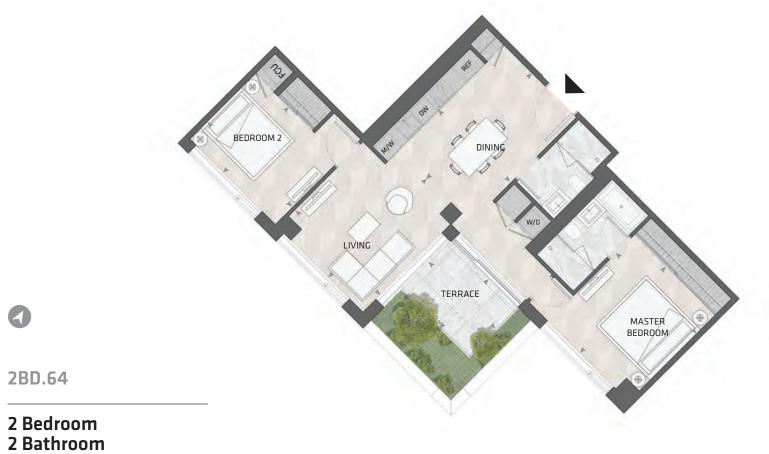


EAST MOUNTAIN KEYPLAN

BALCONY



## KING HOME 1603 E





Total Living: 1048 ft<sup>2</sup>

Interior Living: 905 ft²

Exterior Living: 143 ft<sup>2</sup>

13' 5" x 11' 7" LIVING 12' 4" x 10' 10" DINING 11' 10" x 9' 8" MASTER BD **BEDROOM 2** 8' 11" x 11' 8" 6' 8" x 9' 1" TERRACE

KING STREET WEST

COURTYARD

EAST MOUNTAIN KEYPLAN

# КІП**Б** ноте 1610 е





# KING HOME 1211 E



#### Total Living: 1896 ft<sup>2</sup>

Interior Living: 1299 ft<sup>2</sup>

#### Exterior Living: 597 ft<sup>2</sup>

LIVING DINING	13' 1" X 13' 5" 10' 1" X 11' 8" 8' 10" X 11' 2"
MASTER BD BEDROOM 2	10' 4" X 8' 6"
BEDROOM 3 TERRACE A	10' 4" X 10' 7" 6' 8" X 8' 3"
TERRACE B	6' 8" X 9' 1"

#### KING STREET WEST



EAST MOUNTAIN KEYPLAN



# KING HOME 1505 E





3 Bedroom + Atelier 2 Bathroom

Total Living: 1590 ft<sup>2</sup>

Interior Living: 1279 ft²

Exterior Living: 310 ft<sup>2</sup>

LIVING	11' 9" x 11' 11"
DINING	11' 9" x 12' 2"
MASTER BD	9'10" x 9' 9"
BEDROOM 2	9' 0" x 8' 9"
BEDROOM 3	9' 10" x 11' 7"
ATELIER	4' 10" x 9' 0"
TERRACE A	6' 8" X 9' 1"
TERRACE B	6' 8" X 8' 3"

KING STREET WEST

COURTYARD 2.

EAST MOUNTAIN KEYPLAN

# KING HOME 1605 E



### Exterior Living: 83 ft<sup>2</sup>

LIVING	11' 10" x 9' 5"
DINING	11' 10" x 8' 10"
MASTER BD	9' 9" x 9' 10"
BEDROOM 2	9' 10" x 11' 8"
BEDROOM 3	8' 8" x 8' 6"
ATELIER	5' 2" x 8' 11"
BALCONY	4' 11" x 11' 0"

KING STREET WEST

COURTYARD 2.

EAST MOUNTAIN KEYPLAN



# KING HOME 703 E





#### 3BD.35A

3 Bedroom 2 Bathroom

Total Living: 1316 ft<sup>2</sup>

Interior Living: 1173 ft²

Exterior Living: 143 ft<sup>2</sup>

LIVING 11' 8" x 9' 3" 13' 1" x 8' 2" DINING MASTER BD 12' 4" x 8' 8" 10' 8" x 11' 0" BEDROOM 2 **BEDROOM 3** 11' 4" x 8' 10" BALCONY 11' 0" x 4' 11"

KING STREET WEST



EAST MOUNTAIN KEYPLAN



# KING HOME 705 E



3 Bedroom 2 Bathroom

Total Living: 1373 ft<sup>2</sup>

Interior Living: 1230 ft<sup>2</sup>

Exterior Living: 143 ft<sup>2</sup>

LIVING	11' 8" x 10' 6"
DINING	15' 8" x 7' 8"
MASTER BD	11' 0" x 8' 11"
BEDROOM 2	11' 0" x 12' 0"
BEDROOM 3	8' 6" x 8' 9"
BALCONY	11' 0" x 4' 11"
TERRACE	6' 4" x 8' 6"

KING STREET WEST



EAST MOUNTAIN KEYPLAN



# KING HOME 803 E





#### 3BD.35A

3 Bedroom 2 Bathroom

Total Living: 1245 ft<sup>2</sup>

Interior Living: 1173 ft²

Exterior Living: 72 ft<sup>2</sup>

LIVING 11' 8" x 9' 3" 13′ 1″ x 8′ 2″ DINING MASTER BD 12' 4" x 8' 8" 10' 8" x 11' 0" BEDROOM 2 **BEDROOM 3** 11' 4" x 8' 10" BALCONY 11' 0" x 4' 11"

KING STREET WEST



EAST MOUNTAIN KEYPLAN



# KING HOME 1015 E



Total Living: 1573 ft<sup>2</sup>

Interior Living: 1175 ft²

### Exterior Living: 399 ft<sup>2</sup>

LIVING	11' 10" X 13' 2"
DINING	8' 6" X 14' 6"
MASTER BD	10' 8" X 10' 8"
BEDROOM 2	9' 2" X 10' 2"
BEDROOM 3	10' 4" X 8' 9"
BALCONY	7' 9" X 13' 0"
TERRACE A	6' 8" X 8' 3"

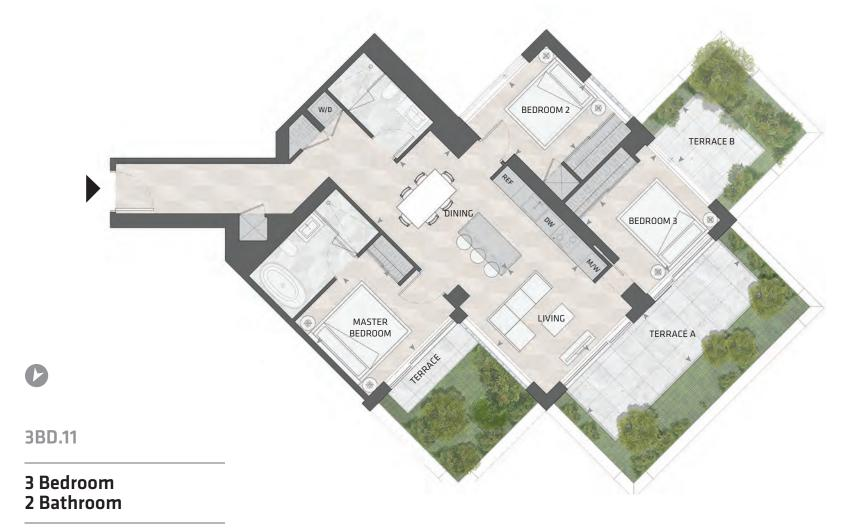
KING STREET WEST



EAST MOUNTAIN KEYPLAN



# KING HOME 1115 E



Total Living: 1774 ft<sup>2</sup>

Interior Living: 1153 ft<sup>2</sup>

### Exterior Living: 621 ft<sup>2</sup>

LIVING	11' 1" X 10' 11"
DINING	14' 7" X 10' 11"
MASTER BD	11' 0" X 9' 4"
BEDROOM 2	9' 6" X 9' 6"
BEDROOM 3	9' 6" X 9' 6"
TERRACE A	6' 8" X 20' 3"
TERRACE B	8' 3" X 6' 8"

KING STREET WEST



EAST MOUNTAIN KEYPLAN



# KING HOME 1203 E



Interior Living: 988 ft<sup>2</sup>

Exterior Living: 143 ft<sup>2</sup>

LIVING 8' 10" X 11' 6" 6' 7" X 11' 6" DINING MASTER BD 13' 6" X 10' 4" BEDROOM 2 8' 6' X 10' 0" **BEDROOM 3** 10' 10" X 9' 7" 6' 8" X 9' 1" TERRACE



EAST MOUNTAIN KEYPLAN



# KING HOME 1503 E



3BD.25

3 Bedroom 2 Bathroom

Total Living: 1191 ft<sup>2</sup>

Interior Living: 1048 ft²

Exterior Living: 143 ft<sup>2</sup>

LIVING 10' 11" X 8' 3" DINING 12' 8" X 8' 1" MASTER BD 10' 8" X 11' 8" BEDROOM 2 8' 4" X 8' 0" **BEDROOM 3** 9' 10" X 11' 10" 9' 1" X 9' 1" TERRACE

KING STREET WEST

COURTYARD

EAST MOUNTAIN KEYPLAN



# KING HOME 1509 E



Interior Living: 1021 ft²

### Exterior Living: 597 ft<sup>2</sup>

KING STREET WEST



EAST MOUNTAIN KEYPLAN



# KING HOME 1205 E



