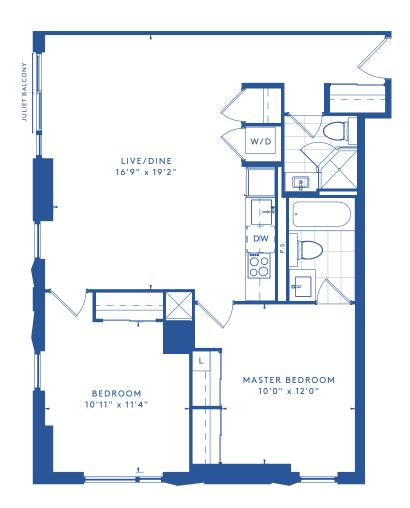


AT CHURCH + DUNDAS

01 2 BEDROOM 895 SQ. FT.





LEVELS 2-4



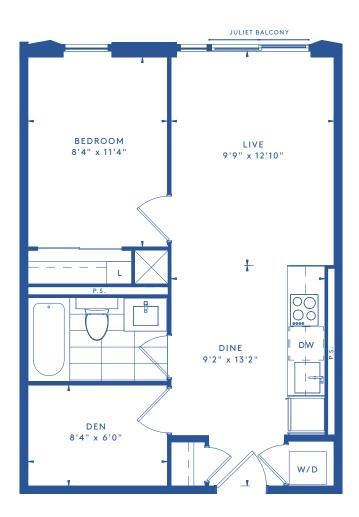


**B5** 

SOCIAL

AT CHURCH + DUNDAS

02/03 (MIRRORED) 1 BEDROOM & DEN 540 SQ. FT.





LEVELS 2-4

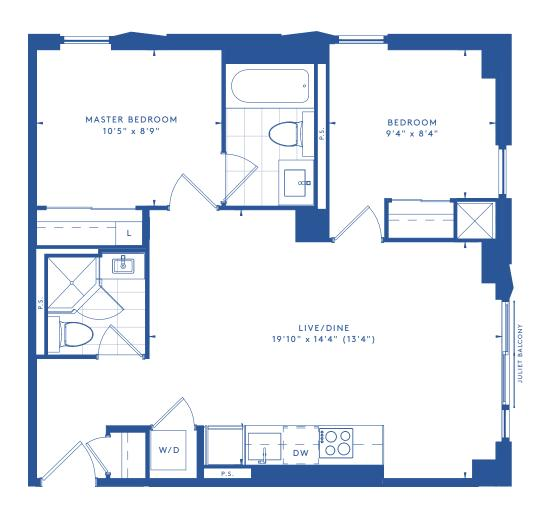


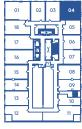




AT CHURCH + DUNDAS

04 2 BEDROOM 700 SQ. FT.





LEVELS 2-4



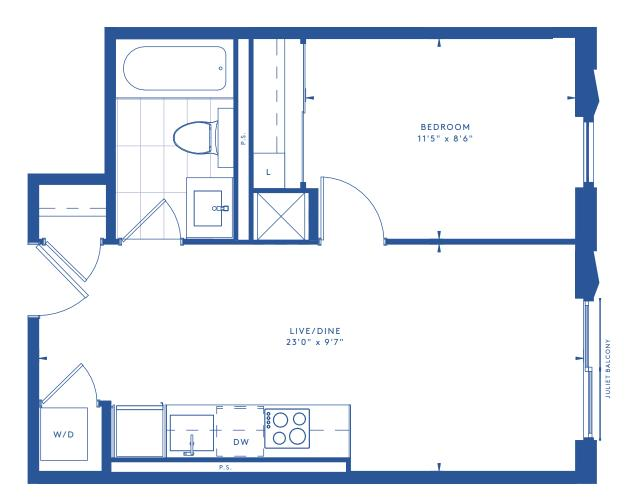


**A2** 



AT CHURCH + DUNDAS

05 1 BEDROOM 460 SQ. FT.







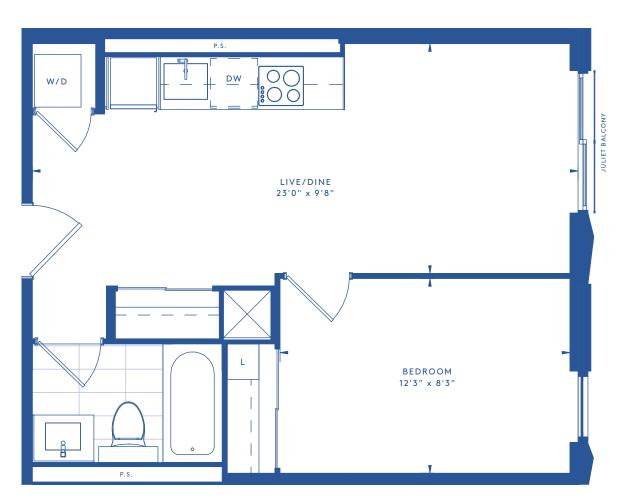


**A3** 



AT CHURCH + DUNDAS

06/07 (MIRRORED) 1 BEDROOM 480 SQ. FT.





LEVELS 2-4





### B<sub>6</sub>a



AT CHURCH + DUNDAS

08 1 BEDROOM & DEN 630 SQ. FT.









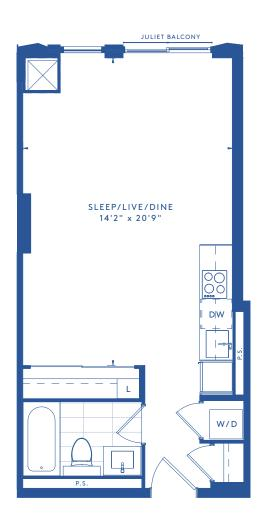


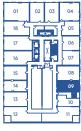
G2a

SOCIAL

AT CHURCH + DUNDAS

09 STUDIO 495 SQ. FT.





LEVELS 2-4



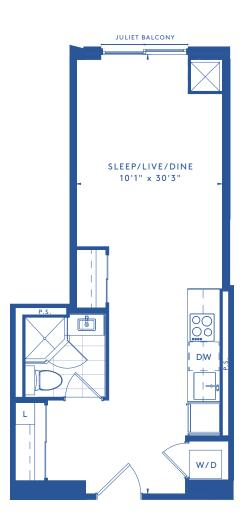


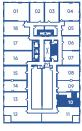
G3

SOCIAL

AT CHURCH + DUNDAS

10 STUDIO 415 SQ. FT.









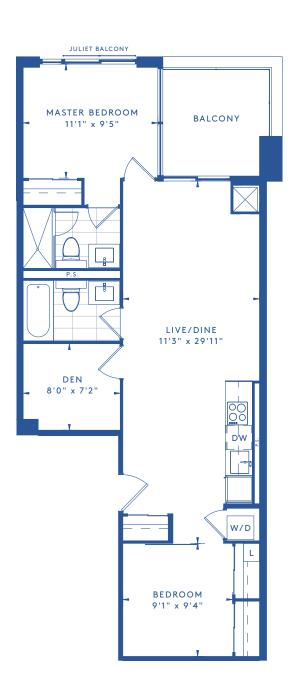


# D7a



AT CHURCH + DUNDAS

11 2 BEDROOM & DEN 850 SQ. FT.





Ñ



### D7b



AT CHURCH + DUNDAS

12 2 BEDROOM & DEN 885 SQ. FT.





LEVELS 2-3



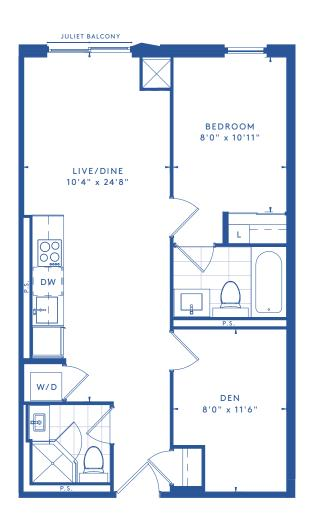
Dimensions, specifications, layouts and materials are approximate only and are subject to change without notice. Tile patterns may vary. Window size and location may vary. Actual usable floor space may vary from stated floor area. Balcony/terrace/patio may vary in dimensions and size; and is not included in net suite area. E. & O. E.

### B<sub>6</sub>b



AT CHURCH + DUNDAS

13 1 BEDROOM & DEN 635 SQ. FT.





LEVELS 2-4



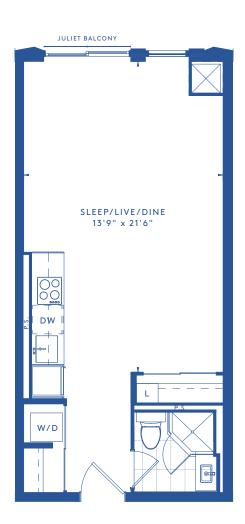


### G<sub>2</sub>b

SOCIAL

AT CHURCH + DUNDAS

14 STUDIO 490 SQ. FT.





LEVELS 2-4



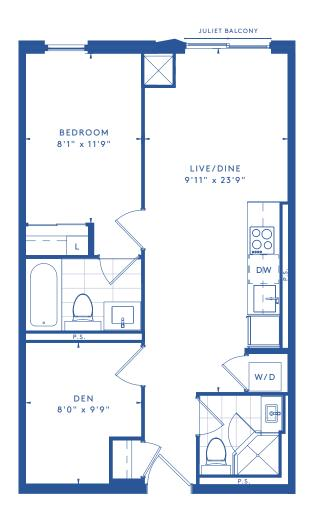


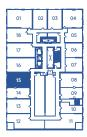
### B<sub>6</sub>c



AT CHURCH + DUNDAS

15 1 BEDROOM & DEN 640 SQ. FT.







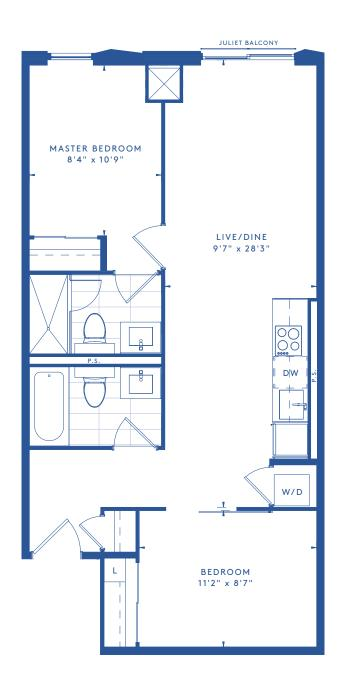






AT CHURCH + DUNDAS

16 2 BEDROOM 740 SQ. FT.





LEVELS 2-4

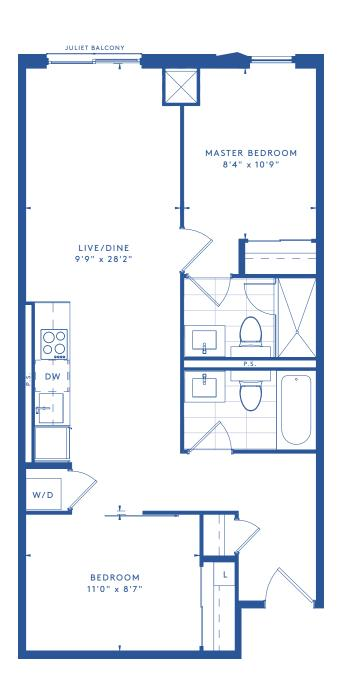






AT CHURCH + DUNDAS

17 2 BEDROOM 755 SQ. FT.





V



Dimensions, specifications, layouts and materials are approximate only and are subject to change without notice. Tile patterns may vary. Window size and location may vary. Actual usable floor space may vary from stated floor area. Balcony/terrace/patio may vary in dimensions and size; and is not included in net suite area. E. & O. E.

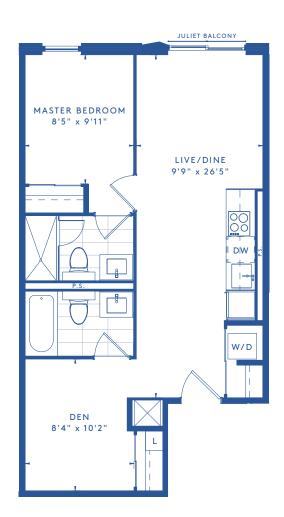
**B7** 



AT CHURCH + DUNDAS

18

1 BEDROOM & DEN 635 SQ. FT.





LEVELS 2-4





# **D10**a

SOCIAL

AT CHURCH + DUNDAS

11 2 BEDROOM 795 SQ. FT.





Ñ



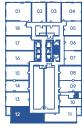
# **D10b**

SOCIAL

AT CHURCH + DUNDAS

122 BEDROOM830 SQ. FT.





LEVEL 4



